



Information Bulletin for

ICAR AIEEA (UG) - 2022

All India Entrance Examination for Admission to

Bachelor Degree Programs



NATIONAL TESTING AGENCY

Vision

The right candidates joining best institutions will give India her demographic dividend.

Mission

To improve equity and quality in education by administering research based valid, reliable, efficient, transparent, fair and international level assessments. The best subject matter experts, psychometricians and IT delivery and security professionals will ensure that the current gaps in existing assessment systems are properly identified and bridged.

Core Values

NTA will create a system which will promote teaching (by teachers), learning (by students) and assessment (by parents and institutions). NTA strongly believes in quality, efficiency, effectiveness, equity and security of assessments. To practice these values, NTA will constantly engage with its stakeholders, viz. students, parents, teachers, experts and partner institutions.

INDEX

S. No.	Description	Page No.
	Important Information at a Glance	1
1.	Introduction	
	1.1 About NTA	4-5
	1.2 About ICAR	4-3
	1.3 AIEEA (UG)-2022	
2.	General Information	
	2.1 Degree Programmes available for Admission in 2022-23.	
	2.2 University-wise and Subject-wise Number of Seats Available for Admission	
	2.3 Schedule of AIEEA (UG)-2022	
	2.4 Scheme of Examination	6-11
	2.5 Syllabus for the Test	V
	2.6 Subjects	
	2.7 Conditions for the award of National Talent Scholarship (NTS)-2022	
	2.8 Reservation Policy	
	2.9 Provision for Persons with Benchmark Disability (PwBD) Candidates	
3.	Eligibility Criteria and Qualifications	
	3.1 General Eligibility Criteria to Appear in AIEEA (UG)-2022	12-13
	3.2 Qualifying Examination at 10+2 Level	
	3.3 Age Limit	
4.	Registration and Application Process	
	4.1 Examination Cities for AIEEA (UG) 2022	
	4.2 Applying online and submission of Application Form 4.3 Replica of the Application Form or Format	
	· · · · · · · · · · · · · · · · · · ·	14-21
	4.4 Steps to Complete Application Process4.5 Application Fee Payable by the Candidates of Various Categories	
	4.6 Method of Fee Payment	
	4.7 Instructions to be followed while Applying	
5.	Admit Card for AIEEA (UG)-2022	22
6.	Conduct of the Examination	22
0.	5.1 Important Instructions for Candidates	
	5.2 Prohibited Materials	23-26
	5.3 Unfair Means	
7	Procedure of Declaration of Result	
Í	7.1 Display Question Paper and Provisional Answer key for Challenges	
	7.2 Declaration of Result	
	7.3 NTA process of Error and Scoring related Exception Handling	27-28
	7.4 Percentile score and Normalization procedure	
	7.5 No Rechecking or Re-evaluation Policy	
	7.6 Counselling	
8	Miscellaneous Provisions	
	8.1 Common Services Centres/Facilitation Centres	
	8.2 Query Redressal System	
	8.3 Correspondence with NTA	29-30
	8.4 Weeding Out Rules	
	8.5 Legal Jurisdiction	
	ANNEXURE	
I	List of Cities for Examination Centres for AIEEA (UG)-2022	31-35
II	Domicile State/U.T. Codes	36
III	Degree Programmes for Admission through AIEEA (UG)-2022	37
IV	Eligibility Qualifications at 10+2 Examination for Degree Programmes	38
V-A	List of ICAR accredited Bachelor's degree programmes and Colleges of RLBCAU,	
	Jhansi	39
V-B	List of ICAR accredited Bachelor's degree programmes and Colleges of Dr.	40
	RPCAU, Pusa	70

S. No.	Description	Page No.
VI	Numeric Codes for Class XII School Education Boards/Council	
VII	Mode of Payment of Fee/ Service Provider and Bank Service Charges	
VIII	Replica of AIEEA (UG)-2022 Application Form	44-55
IX	Computer Based Test (CBT)	56-61
Х	Procedure to be adopted for Compilation of NTA Scores for Multi Session Papers	62-64
XI	Certificate for the Candidates Under Persons with Benchmark Disability Category (PwBD)	65
XII	Certificate regarding physical limitation to write in an examination	66
XIII	Indicative and Tentative List *of Universities for Admission in Bachelor Degree Programmes in Agriculture and Allied Science Subjects Through AIEEA (UG)-2022along with Contact Details of Registrars	67-69
XIV	Caste Certificate for Scheduled Caste / Tribe Candidate	70
XV	Certificate to be produced by Other Backward Classes-Non Creamy Layer (OBC-NCL)	71-72
XVI	Certificate to be produced by Economically Weaker Section (EWS)	73
XVII	Self Declaration by the candidates in lieu of Category Certificate	74
	APPENDIX	
I.	List of Agricultural Universities (AUs) which have expressed their willingness to utilize NTA scores for their UG admissions (2022-23)	75

Abbreviations:

AU	Agricultural Universities
AMU	Aligarh Muslim University
BHU	Banaras Hindu University
CAU	Central Agricultural University
CIFE	Central Institute of Fisheries Education
CU	Central University
DARE	Department of Agricultural Research and Education
Dr. RPCAU	Dr. Rajendra Prasad Central Agricultural University
DU	Deemed University
EWS	Economically Weaker Section
IARI	Indian Agricultural Research Institute
ICAR	Indian Council of Agricultral Research
IVRI	Indian Veterinary Research Institute
JRF	Junior Research Fellowship
NAEAB	National Agricultural Education Accreditation Board
NAREES	National Agricultural Research, Education and Extension System
NDRI	National Dairy Research Institute
OGPA	Overall Grade Point Average
PwBD	Persons with Benchmark Disability
RLB CAU	Rani Lakshmibai Central Agricultural University
SAU	State Agricultural University
SHUATS	Sam Higginbottom University of Agriculture, Technology and Sciences
SRF	Senior Research Fellowship

IMPORTANT INFORMATION AND DATES AT A GLANCE

(Please refer to Information Bulletin for details)

1. FEE DETAILS AND IMPORTANT DATES:

Online submission of Application Form		20.07.2022 to 19.08.2022 (upto 05:00 P.M)	
Last date of successful transaction of fee through Credit/Debit Card/Net-Banking/UPI		19.08.2022 (upto 11:50 P.M)	
Fee Payable by	General/Unreserved	Rs. 800/-	
	Other Backward Classes (OBC)- (NCL)*/ UPS**/ EWS***	Rs. 770/-	
candidates	SC/ST/PwBD/Third Gender	Rs. 400/-	
	Processing charges & GST are to be paid by the candidate, as applicable		
·	n particulars of Application Form on website only ons shall be allowed after 23.08.2022)		
Downloading of Admit Cards from NTA website		Will be announced on NTA website later	
Date of Examination		Will be announced on NTA website later	
Duration of Examination		150 minutes (2 ½ hours)	
Timing of Examination		As indicated on Admit Card	
Centre, Date and Shift of Examination		As indicated on Admit Card	
Display of Attempted Question Paper and Provisional Answer Keys		be announced later, on NTA website	
Websites		www.nta.ac.in, https://icar.nta.nic.in	
Declaration of Result on NTA website		Will be announced on the NTA website later	
Schedule for Online Counselling		Will be announced by the ICAR on www.icar.org.in, www.icarexam.net after the declaration of result	

^{*}Other Backward Classes-Non Creamy Layer as per the central list of Other Backward Classes available on National Commission for Backward Classes (NCBC), Government of India website www.ncbc.nic.in. Only the candidates falling in this list may mention OBC in the Category Column. State list, OBC candidates who are not in OBC-NCL (Central List) must choose General/Unreserved.

^{**} Candidates of Remote and Underprivileged States must check their eligibility before applying.

^{***}As per the OM No.20013/01/2018-BC-II dated January 17, 2019 issued by the Ministry of Social Justice and Empowerment and the OM No.12-4/2019-U1 dated 17.01.2019 regarding implementation of reservation for Economically Weaker Sections (EWSs) for admission in Central Educational Institutions or as per Govt. of India's latest directives to this effect.

- 2. Candidates can apply for AIEEA (UG)-2022 "Online" on the website: https://icar.nta.nic.in.
- 3. The Application Form other than online mode will not be accepted.
- 4. Only one application is to be submitted by a candidate.
- **5.** Candidates must follow the instructions strictly as given in the Information Bulletin on NTA website. Candidates not complying with the instructions shall be summarily disqualified.
- 6. Candidates must ensure that e-mail address and Mobile Number provided in the Online Application Form are their own as all information / communication will be sent by NTA through e-mail on e-mail address or SMS on given Mobile Number only.
- 7. Instructions for filling Online Application Form:
 - Download Information Bulletin and Replica of Application Form. Read these carefully to ensure your eligibility.
 - Follow the 3 steps given below to Apply Online:
 - **Step-1**: Register for Online form Submission using unique Email ID and Mobile No.
 - ❖ Step-2: Fill in the Online Application Form and note down the system generated Application No. Upload scanned images of Candidate's Photograph (file size: 10 kb 200 kb), Candidate's Signature (file size: 4 kb − 30 kb) and Thumb impression (file size: 3 kb-30 kb) in JPG/JPEG format.
 - Step-3: Pay fee using SBI/Canara/HDFC Payment Gateway through Debit Card/Credit Card/Net Banking/UPI and keep proof of fee paid. In case the Confirmation Page is not generated after payment of fee then the transaction is cancelled, and amount will be refunded to the candidate's account. However, the candidate has to make another transaction, in case the Confirmation Page is not generated.
 - All the 3 Steps can be done together or in separate sittings.
- **8.** Candidates are advised to keep visiting the NTA website and check their e-mails/SMS regularly for latest updates.
- **9.** Candidate shall appear at their own cost at the Examination Centre on the date and shift indicated on their Admit Card issued by NTA.
- **10.** Any request to change the Examination Centre, Date, Shift and Subject provided on the Admit Card will not be considered under any circumstances.

Note:

- 1. The final submission of Online Application Form will remain incomplete if Step 3 is not completed. Such forms will stand rejected and no correspondence on this account will be entertained.
- 2. No request for refund of fee once remitted by the candidate will be entertained by NTA under any circumstances.
- The entire application process of AIEEA (UG)-2022 is online, including uploading of scanned images,
 Payment of Fee and Printing of Confirmation Page. Therefore, candidates are not required to
 send/submit any document(s) including Confirmation Page to NTA/ICAR through Post / Fax / E-mail / By
 Hand.

Candidates are **NOT** allowed to carry Instrument/ Geometry/ Pencil box, Handbag, Purse, any kind of Paper/ Stationery/Textual material (printed or written material), Eatables and Water (loose or packed), Mobile Phone/ Ear Phone/ Microphone/ Pager, Calculator, DocuPen, Slide Rules, Log Tables, Camera, Tape Recorder, Electronic Watches with facilities of calculator, any metallic item or electronic gadgets/ devices in the Examination Hall/Room.

Diabetic students will be allowed to carry eatables like sugar tablets/fruits (like banana/apple/ orange) and transparent water bottle to the Examination Hall. However, they will not be allowed to carry packed foods like chocolates/candy/sandwich etc.

DISCLAIMER

- 1. Candidates are advised to read the Information Bulletin carefully and go through the instructions regarding filling of Online Application Form given on AIEEA (UG)-2022 website www.nta.ac.in, https://icar.nta.nic.in before starting online registration.
- 2. Candidates should ensure that all information entered during the online registration process is correct.
- 3. Online information provided by candidates like name of candidate, contact/address details, category, PwBD status, educational qualification details, date of birth, etc., during online registration for AIEEA (UG)-2022 will be treated as correct/final and NTA will not entertain, under any circumstances, any request for change in information provided by the candidates.
- 4. NTA disclaims any liability that may arise to a candidate(s) due to incorrect information provided by the candidate(s) during online registration process.
- 5. NTA does not edit /modify/alter any information entered by the candidates after completion of application form under any circumstances. Any request for change in information, thereafter, will not be entertained. Therefore, candidates are advised to exercise utmost caution for filling up correct details in application form.

Usage of Data and Information: NTA can use the data provided by the End User (test taker in this case) for internal purpose(s) including training, research and development, analysis and other permissible purpose(s).

NTA Help desk: 011 - 4075 9000, 011-6922770 / Email ID: icar@nta.ac.in

CHAPTER-1 INTRODUCTION

1.1 About NTA

The Ministry of Education, Government of India (GOI), has established the National Testing Agency (NTA) as an independent autonomous and self-sustained premier testing organization under Society Registration Act, 1860 for conducting efficient, transparent and international standards tests in order to assess the competency of candidates for admissions to premier higher education institutions.

The objectives of NTA, inter-alia, include:

- i. To conduct efficient, transparent and international standard tests in order to assess the competency of candidates for admission.
- ii. To undertake research on educational, professional and testing system to identify gaps in the knowledge systems and take steps for bridging them.
- iii. To produce and disseminate information and research on education and professional development standards.

1.2 About ICAR

The ICAR is the Apex Body for coordinating, guiding, and managing research and education in agriculture in the entire country under the aegis of Department of Agricultural Research and Education (DARE), Ministry of Agriculture and Farmers Welfare. Considering the importance of agricultural education, the University Education Commission (1948) chaired by Dr. S. Radhakrishnan recommended the establishment of Rural Universities in the country. As a result, the first State Agricultural University (SAU) was established in 1960 at Pantnagar on the pattern of the Land Grant Colleges of the United States.

The ICAR-AU System of India has 75 Agricultural Universities comprising 64 State Agricultural, Veterinary, Horticultural and Fisheries Universities (SAUs), 4 ICAR-DUs, *viz*. IARI, IVRI, NDRI and CIFE, 3 Central Agricultural Universities (CAU, Imphal, Dr. RPCAU, Pusa and RLBCAU, Jhansi), 4 Central Universities (CU) having Faculty of Agriculture (BHU, AMU, Viswa Bharati and Nagaland University). The National Agricultural Research, Education and Extension System (NAREES) of India is one of the largest in the world, admitting more than 28,000 students at UG level and over 17,500 students at Master's and Doctoral level annually, in different disciplines of Agricultural and Allied Sciences.

During 2021-22, against the total of 2879 Seats, 2098 candidates were recommended by ICAR for admission to accredited Bachelor degree programmes in 57 accredited AUs under the ICAR-AU system.

The Indian Council of Agricultural Research (ICAR) has entrusted the responsibility of conducting All India Competitive Examinations for admission to Bachelor (UG), Masters (PG) & Doctoral (Ph.D.) Courses in Agricultural Universities (AUs) and award of **scholarships and fellowships**, to the NTA from 2019 onwards.

1.3 AIEEA (UG)-2022

In 2022, All India Entrance Examination for Admission, AIEEA (UG) shall be conducted for admission to Bachelor Degree programmes in Agriculture and Allied Sciences (other than Veterinary Sciences), at Agricultural Universities on 15% (likely to increase to 20%) of the University seats [100% seats in RLBCAU Jhansi, NDRI Karnal, IARI New Delhi (newly initiated) and Dr. RPCAU Pusa, Bihar]. Further, not more than 40% candidates from any one state shall be admitted in any agricultural university in a particular subject and category.

The AIEEA (UG)-2022 Examination for the Academic Session 2022-23 will be conducted at **178** Cities (*Annexure-I*) all over the country, enabling participation of a large number of candidates seeking admission in Bachelor degree programmes in accredited AUs in different disciplines.

Candidates declared eligible for registration and choice filling for counselling by ICAR will only be considered for allocation of subject and the Agricultural University.

There is no provision of direct nomination for admission through ICAR in any Bachelor degree programme without qualifying in ICAR AIEEA (UG).

To align with New Education Policy (NEP 2020) and reduce the burden on students for appearing in multiple entrance examination for admissions in AUs, ICAR took an initiative and asked for the consent of AUs if they wish to utilize the NTA scores for UG admissions during academic session 2022-23. The list of AUs which have expressed their willingness to utilize NTA scores is given at APPENDIX-I.

NOTE

- Ragging in the Universities, in any form, has been strictly banned and is a criminal offence. Before applying, all the candidates are advised to study in detail the UGC Regulations on Curbing the Menace of Ragging in Higher Educational Institutions, 2009 (https://www.ugc.ac.in/oldpdf/ragging/gazzetaug2010.pdf).
- Ragging is totally prohibited in the institutions, and anyone found guilty of ragging and/or abetting
 ragging, whether actively or passively, or being a part of a conspiracy to promote ragging, is liable to
 be punished in accordance with these Regulations as well as under the provisions of any penal law
 for the time being in force.
- Every student studying in the institution and his/her parents/guardians shall be required to provide the specific affidavits in accordance with clauses (d), (e) and (g) of Regulation 6.1 of these Regulations at the time of admission or registration, as the case may be, during each academic year.
- The candidates are advised to contact Anti-Ragging Committee/Cell of the admitting institution for further information in this regard. They may visit ICAR's Agricultural Education Portal (https://education.icar.gov.in/ to reach the website of the Agricultural University/Institution of their interest for more information.

CHAPTER-2 GENERAL INFORMATION

2.1 Degree Programmes available for Admission in 2022-23.

During academic session2022-23, admission to **11 Bachelor degree programmes of four years duration** in the subjects enlisted in **Annexure-III** is available to Indian Nationals based on the merit-rank in ICAR AIEEA (UG)-2022. Candidates may note that all Undergraduate Degrees in the disciplines of Agricultural Sciences have been declared as Professional Degrees.

2.2 University-Wise and Subject-Wise Number of Seats Available for Admission

Number of seats available for admission through ICAR AIEEA (UG) in different disciplines at accredited Agricultural Universities (including some non- accredited programmes and colleges of Dr. RPCAU, Pusa and RLBCAU, Jhansi.) for the academic session 2022-23 will be displayed on ICAR website www.icar.org.in at the time of online counseling.

2.3 Schedule of AIEEA (UG)-2022

Schedule for important examination related activities has been given below. However, candidates are requested to keep themselves updated about the schedule through NTA and ICAR websites www.nta.ac.in, https://icar.nta.nic.in and www.icar.org.in.

Schedule of AIEEA (UG)-2022

Online submission of Application Form		20.07.2022 to 19.08.2022 (upto 05:00 P.M)	
Last date of successful transaction of fee through Credit/Debit Card/Net-Banking/UPI		19.08.2022 (upto 11:50 P.M)	
Fee Payable by	General/Unreserved	Rs. 800/-	
	Other Backward Classes (OBC)- (NCL)*/UPS**/ EWS***	Rs. 770/-	
candidates	SC/ST/PwBD/ Third Gender	Rs. 400/-	
	Processing charges & GST are to be paid by the candidate, as applicable		
Correction in particulars of Application Form on website only (No corrections shall be allowed after 23.08.2022) 21.08		21.08.2022 to 23.08.2022	
Downloading of Admit Cards from NTA website		Will be announced later on NTA website	
Date of Examination		Will be announced later on NTA website	
Duration of Examination		150 minutes (2½ hours)	
Timing of Examination		As indicated on Admit Card	

Centre, Date and Shift of Examination	As indicated on Admit Card
Display of Attempted Question Paper and Provisional Answer Keys	Will be announced later on NTA website
Websites	www.nta.ac.in, https://icar.nta.nic.in
Declaration of Result on NTA website	Will be announced later on NTA website
Schedule for Online Counselling	Will be announced by the ICAR on www.icarexam.net after the declaration of result

^{*}Other Backward Classes-Non Creamy Layer as per the central list of Other Backward Classes available on National Commission for Backward Classes (NCBC), Government of India website www.ncbc.nic.in. Only the candidates falling in this list may mention OBC in the Category Column. State list OBC candidates who are not in OBC-NCL (Central List) must choose General/Unreserved.

2.4 Scheme of Examination

The Test of ICAR AIEEA (UG)-2022 is a single Test of 02:30 hours duration. Details of the Test are as given below:

Mode of Examination	LAN Based CBT
Duration	02:30 hours
Number of Questions	150 (50 in each subject)
Type of Questions	Multiple Choice with 4 options
Scoring	 4 marks for each correct response -1 mark for each incorrect response (negative scoring) 0 for non-attempt
Medium of Paper	English and Hindi

Note:

- Each candidate has to attempt/opt/choose only three subjects (PCB/PCM/PCA/ABC) in the examination as per choice from the List of Subjects from Annexure-IV, to be given in the Online Application Form.
- 2. The candidates must attempt only those subjects in the examination as per the choice given in the Application Form. Therefore, they must exercise the choice of subjects very carefully.
- 3. In case of any discrepancy between English & Hindi version of a question, English Version would be considered as valid.

^{**} Candidates of Remote and Underprivileged States must check their eligibility before applying.

^{***}As per the OM No. 20013/01/2018-BC-II dated January 17, 2019 issued by the Ministry of Social Justice and Empowerment and the OM No. 12-4/2019-U1 dated 17.01.2019 as well as the Letters No 35-2/2019-T.S.I dated 21.01.2019, 01.02.2019, 04.02.2019 and 15.02.2019 of MHRD Department of Higher Education regarding implementation of reservation for Economically Weaker Sections (EWSs) for admission in Central Educational Institutions or as per Govt. of India's latest directives to this effect.

2.5 Syllabus for the Test

The Questions in the test shall be based on the syllabus prescribed by the ICAR, which is available at the website https://icar.org.in/content/icar%E2%80%99s-aice-jrfsrf-pgs-2020-examination.

2.6 Subjects

Candidates need to choose subjects from **Annexure-IV** for UG Program as per their Eligibility Qualification at 10+2 level.

2.7 Conditions for the award of National Talent Scholarship (NTS)-2022

National Talent Scholarship would be available through the Agricultural University concerned, to every student admitted on ICAR seat at any Agricultural University in a state outside his/her domicile state. Detailed terms & conditions for the scholarship and admission could be found at the ICAR website http://www.icar.org.in/files/FINALGuidelines(GNTS)-26072016.pdf NTS shall be awarded only after completion of Online Counseling. The revised rate of NTS for UG is Rs.3000/per month.

The candidates are informed that in accordance with the decision taken during XVI Meeting of National Agricultural Education Accreditation Board (NAEAB) held on 28.03.2016, the admissions to the Bachelor's degree programmes of RLBCAU, Jhansi shall be made through ICAR's AIEEA (UG). However, it has been decided by the Council that w.e.f. the Academic Session 2020-21, the candidates recommended for admission to the non-accredited programmes shall not be eligible for the award of NTS (UG). Such candidates may be provided scholarship by RLBCAU, Jhansi from its budget. The list of ICAR accredited Bachelor's degree programmes and Colleges of RLBCAU, Jhansi is given at *Annexure-V(A)*.

Similarly, in accordance with the decision taken during XIX Meeting of National Agricultural Education Accreditation Board (NAEAB) held on 20.03.2017, the admissions to the non-accredited Bachelor's degree programmes or non-accredited colleges of Dr. RPCAU, Pusa shall be made through ICAR's AIEEA (UG). However, it has been decided by the Council that *w.e.f.* the Academic Session 2020-21, the candidates recommended for admission to these programmes shall not be eligible for the award of NTS (UG). Such candidates **may be provided** scholarship by Dr. RPCAU, Pusa from its budget *w.e.f.* the Academic Session 2020-21.

However, the students who are already enrolled in non-accredited Bachelor's degree programmes in non-accredited colleges and received the letter of award of the scholarship from the ICAR shall continue to avail the same in accordance with the prescribed rules and regulations of the scholarship issued by the Council in this regard. The list of ICAR accredited Bachelor's degree programmes and Colleges of Dr. RPCAU, Pusa is given at *Annexure-V(B)*.

The award of NTS (UG) to the candidates recommended for admission to RLBCAU, Jhansi and Dr. RPCAU, Pusa may be considered in future subject to accreditation of Bachelor's degree programmes and Colleges by the Council.

2.8 Reservation Policy

A. SC/ST/OBC-(NCL)/EWS/PwBD in each Category

- There would be reservation of seats for admission to the extent of 15% for Scheduled Caste and 7.5% for Scheduled Tribe candidates in different disciplines. The reservation of seats among SC/ST categories is interchangeable i.e., if sufficient number of candidates are not available to fill up the seats reserved for ST candidates, these can be filled up from among suitable SC candidates and *vice-versa* in a given subject as per merit-rank in examination. The originalSC/ST certificate in prescribed form (Annexure-XIV) is required to be produced for verification at the time of admission. Depending on merit and choice, such candidates can also take seat from the General/Unreserved Category.
- Reservation for candidates belonging to Central OBC (NCL) category would be available at BHU, PSB Viswa Bharati, SASARD Nagaland University, CAUs, IARI and NDRI as per the latest Government of India directives applicable at the time of counseling and Hon'ble SC Judgment dated 18th August, 2011 and communication of seats by these universities at the time of counseling. Candidates claiming admission under this category have to produce a Central OBC (NCL) certificate as per specimen enclosed in **Annexure-XV**.
- Reservation of seats for EWS shall be in accordance with the Gazette Notification No. DL-(N)/04/0007/2003-19, dated 12th January, 2019, Ministry of Law and Justice (Legislative Department), Govt. of India or any further related Govt. of India directive(s) applicable at the time of counseling. The provision shall be applicable only for admission to Central Educational Institutions and not to SAUs and minority educational institutions, if any, under the ICAR-AU system. The unfilled seats remaining under Gen-EWS category will be de-reserved to Unreserved (UR)/Open category seats. The certificate format for EWS candidates is given at **Annexure XVI**.
- Five percent seats are reserved horizontally across the categories in different subjects, for Persons with Benchmark Disability (PwBD) like candidates suffering from low vision, hearing impairment, locomotors disability or cerebral palsy with appropriate medical certificate having at least 40% disability and found suitable by the Counseling Committee/Universityofficial. The candidate applying for admission under this category should submit a copy ofthe certificate about being PwBD from a Govt. Hospital/Medical Board at the time of admission in allotted University as per given specimen (Annexure—XI). The criteria for assessing the degree of handicap could be variable from one subject to another. The decision of the University allotted will be final in this regard. If seat is not available in a particular Category to which the PwBD candidate belongs, then the same would be drawn from General Category/Unreserved Category depending upon the availability.

B. Reservation for Remote and Under Privileged States/UT (UPS)

Two percent seats under each discipline would be reserved, horizontally, across categories for the candidates of the remote and under privileged States/UTs namely (i) Andaman & Nicobar Islands, (ii) Arunachal Pradesh, (iii) Dadra and Nagar Haveli, (iv) Daman & Diu, (v) Goa, (vi) Lakshadweep, (vii) Manipur, (viii) Meghalaya, (ix) Mizoram, (x) Nagaland, (xi) Sikkim (xii) Tripura and (xiii) Ladakh; where educational facilities in Agriculture and Allied Science subjects either do not exist or have no SAU(s) and who qualify this examination. UPS candidates will have to produce domicile certificate issued by the competent authority at the time of admission. There will not be any State quota within this quota.

Note:

- Candidates need to refer to ICAR website <u>www.icar.org.in/www.icarexam.net</u> for detailed information regarding reservation of seats and/or allocation of scholarship/fellowships for SC/ST/OBC (NCL)/ PwBD/UPS/EWS in each category at the time of counseling.
- 2. The responsibility for verification of the genuineness of SC/ST/OBC (NCL)/PwBD/UPS/EWS certificate will be of the concerned AU where the candidate has been granted admission on the basis of counseling.

2.9 Provision for Persons with Benchmark Disability (PwBD) Candidates

Provisions relating to Persons with Disability (PwD):

As per Section 2(t) of the RPwD Act, "Persons with Disability (PwD)" means a person with long-term physical, mental, intellectual, or sensory impairment which, in interaction with barriers, hinders his full and effective participation in society equally with others.

According to Section 2(r) of the RPwD Act, 2016, "persons with benchmark disabilities" means a person with not less than forty percent (40%) of a specified disability where specified disability has not been defined in measurable terms and includes a person with disability where specified disability has been defined in measurable terms, as certified by the certifying authority.

Notes:

Facilities for PwD candidates to appear in the exam

As per the guidelines issued by the Department of Empowerment of Persons with Disabilities (Divyangjan) under the Ministry of Social Justice and Empowerment issued from time to time on the subject: "Written Examination for Persons with Benchmark Disabilities", A candidate with one of the benchmark disabilities [as defined in Section 2(r) of RPwD Act, 2016], holding a Disability Certificate in the format prescribed in **Annexure-XI**, is entitled to the following facilities:

- a. The facility of Scribe, in case he/she has a physical limitation and a scribe is essential to write the examination on his/her behalf, being so certified in the aforesaid format by a CMO/Civil Surgeon/ Medical Superintendent of a Government Health Care Institution.
- b. Compensatory time of not less than 20 minutes per hour of examination. If the examination is of 03 hours duration, the compensatory time shall be 01 hour. In case the duration of the examination is less or more than 03 hours, the compensatory time shall be on pro rata basis. The compensatory time will be given to a candidate with benchmark disabilities, whether such candidate uses the facility of Scribe or not.

Services of a Scribe

As per the office memorandum of the Ministry of Social Justice and Empowerment (Reference: F. No. 34-02/2015-DD-III dated August 29, 2018), the PwD candidates who are visually impaired OR dyslexic (severe) OR have a disability in the upper limbs OR have lost fingers/hands thereby preventing them from properly operating the Computer Based Test platform may avail the services of a scribe (amanuensis).

The scribe will help the Candidate in reading the questions and/or keying in the answers as per the directions of the Candidate.

A scribe will NEITHER explain the questions NOR suggest any solutions.

PwBD candidates who desire to avail the services of a scribe need to opt for this during the online registration.

A copy of the PwBD certificate must be uploaded at the time of online registration. The formats for the PwBD certificate are given in Annexure-.

It is to be noted that the Scribe will be provided by the National Testing Agency only. The candidates will NOT be allowed to bring his/her own scribe.

If it is found at any stage that a candidate has availed the services of a scribe and/or availed the compensatory time, but does not possess the extent of disability that warrants the use of a scribe and/or grant of compensatory time, the candidate will be excluded from the process of evaluation, ranking, counseling, and admission. In case such a candidate has already been admitted to any Institution, the admission of the candidate will be cancelled.

The NTA does not guarantee any change in the category or sub-category (PwBD status) after the submission of the Online Application Form, and in any case, no change will be entertained by NTA after the declaration of NTA Score for the Exam. Therefore, the candidates are advised to fill in the category/sub-category column very carefully.

Note:

- 1. The minimum degree of disability should be 40% (Benchmark Disability) in order to be eligible for availing reservation for persons with specified disability.
- 2. The extent of "specified disability" in a person shall be assessed in accordance with the "Guidelines for the purpose of assessing the extent of specified disability in a person included under the Rights of Persons with Disabilities Act, 2016 (49 of 2016)" notified in the Gazette of India by the Ministry of Social Justice and Empowerment [Department of Empowerment of Persons with Disabilities (Divyangjan)] on 4 January 2018.
- 3. No change in the category will be entertained

Candidates must note that the benefit of reservation will be given to them subject to verification of documents. If it is discovered at any stage that a candidate has used a false/fake/incorrect document, or has furnished false, incorrect, or incomplete information, in order to avail the benefit of reservation, then such a candidate shall be excluded from all admission processes. In case such a candidate has already been given admission, the admission shall stand cancelled.

CHAPTER-3 ELIGIBILTY CRITERIA AND QUALIFICATIONS

3.1 General Eligibility Criteria to appear in ICAR AIEEA (UG) - 2022

The eligibility qualifications for various degree programmes with the list of subjects is enlisted at **Annexure-IV**.

3.2 Qualifying Examination at 10+2 Level

- 1. In order to appear in AIEEA (UG)-2022, Indian national candidates must have passed 10+2 Senior Secondary Examination of the Central Board of Secondary Education or any other examination within scope and standard found to be equivalent to the Senior Secondary Examination of a recognised Indian Board/University (Annexure VI), with minimum prescribed marks/grade, after a period of 12 years of study. The medium of instruction in the admitting University will be English.
- 2. Candidate must have passed any one of the qualifying examinations enumerated above securing not less than 50% marks in aggregate for General, OBC (NCL), UPS, EWS categories and 40% marks in aggregate for SC, ST, Third Gender, PwBD categories. There will be no rounding-off of the percentage of marks of qualifying examination while deciding the basic eligibility of any candidate for admission e.g. if a candidate obtained 49.99% marks in his/her qualifying examination, then it will not be rounded-off to 50%.
- 3. Candidate having a compartment/supplementary in any of the subjects will not be eligible unless proof of having cleared the examination with requisite percentage as above is available.
- 4. Candidate already appeared in the qualifying examination enumerated above, can also apply but would be required to submit evidence of having satisfied the conditions latest at the time of counseling/admission in the allotted university.
- 5. Candidate must ensure that he/she fulfills the eligibility requirements for the examination as well as admission as detailed in the Information Bulletin. Applying for AIEEA (UG)-2022, appearing in the examination and qualifying the same does not necessarily mean acceptance of eligibility. The applicant for a particular Subject must satisfy the eligibility criteria as specified in this Information Bulletin (or its amendments/corrections from time to time).
 - Category certificate & PwD certificate, as applicable are required to be uploaded along with the Application Form at the time of online submission.
 - The documents/certificates etc., shall be verified directly at the time of admission in the admitting university. In case the candidate is found not-eligible at any stage, his/her candidature would be summarily rejected and admission will be cancelled.

NOTE: Candidates must note that all applicants shall be bound by the conditions as laid down in this Information Bulletin, and the rules and regulations as enshrined in the admitting University Act, Statutes, Ordinances, notifications and guidelines issued from time to time. It is the sole responsibility of the candidate to ensure that he/she entirely fulfills the specified eligibility before appearing in the examination.

The candidate must ensure that all the eligibility conditions as laid down in the Information Bulletin are fulfilled *in toto* by him/her, including the minimum age limit, percentage of marks obtained in the 10+2 examination, relevant certificates, etc. and final result in hand at the time of counseling/admission in the university. Please note that ICAR/University will NOT be held responsible for denial of admission to non- eligible candidates.

3.3 Age Limit

Indian Nationals of at least 16 years of age as on 31.08.2022 are eligible to apply for the examination. No relaxation is admissible regarding the minimum age limit.

CHAPTER-4 REGISTRATION AND APPLICATION PROCESS

NTA is an examination conducting body and its scope is limited to conducting the examination and declaration of the Result /Merit List as per the criteria prescribed. Candidates must note that they shall be bound by the conditions as laid down in this Information Bulletin as well as the Statutes, Ordinances, Notifications, Rules, Regulations and Guidelines of the admitting University / Deemed University / Institute, issued from time to time. It is the sole responsibility of the candidate to ensure that he/she fulfills the specified eligibility *in toto* before filling up the online application form and appearing in the examination.

4.1 Examination Cities for AIEEA (UG)-2022

The Examination Cities where the AIEEA (UG)-2022 will be conducted are given in **Annexure- I.** While applying candidates have to select any **four cities** of their choice for AIEEA (UG)-2022. The efforts will be made to allot city of examination to the candidates in order of the choice opted by them in their application form. However, due to administrative reasons, a different city of nearby area could be allotted.

- NTA reserves the right to allot a candidate to a nearby exam city, other than the one opted by him/her, if need be, depending on administrative exigencies.
- NTA reserves the right to cancel/ merge any exam city/centre if need be, depending on administrative exigencies.
- The Examination City Centre, once opted, shall not be changed.

The decision of the NTA regarding allotment of Centre, Date and Shift shall be final. No further correspondence or request shall be entertained in such case.

4.2 Applying Online and Submission of Application Form

The online submission of Application Form for AIEEA (UG)-2022, uploading of scanned photograph and signatures may be made at website www.nta.ac.in, https://icar.nta.nic.in. The candidates should complete all the required details while filling up the online form. On submission of details and required fee, a Confirmation Page with Application Number shall be generated. Candidates are required to take printout of Confirmation Page and keep it for future reference.

In order to appear in AIEEA (UG)-2022, the candidates are required to apply online as per procedure detailed below. Before filling and submitting the online form, candidates should download the Information Bulletin and Replica of Application Form; and read them carefully. Candidates must follow the instructions strictly as given in the Information Bulletin and on NTA website. Application Forms not complying with the instructions are liable to be rejected.

Candidates must keep following information ready before filling online Application Form:-

- Govt. Identity Details like Aadhaar Number (last 4 digits)/Election Card (EPIC No.) / Passport Number / Ration Card Number / Bank Account Number / PAN Number / Other valid Govt. Ids.
- Address for communication, Mobile Number, e-mail ID, etc.
- Scanned images of latest Photograph (size of 10 kb to 200 kb) in JPG/ JPEG format only
- Scanned image of Signature (size of 4 kb to 30 kb) in JPG/ JPEG format only
- Scanned image of Thumb impression (Male-Left, Female-Right, size of 3kb to 30 kb) in JPG/JPEG format only.
- Bank Account details for payment of Fee, for uploading as part of submission of online application.

4.3 Replica of the Application Form

The Replica of the AIEEA(UG)-2022 Application Form or Format is available at Annexure-VIII.

4.4 Three Steps to Complete the Application Process

Application Form may be submitted in four simple steps:

Step 1	Register for Online form submission using unique e-mail ID and Mobile No.		
Step 2	Fill in the Online Application Form and note down the system generated Application		
	No. Upload scanned images of Candidate's Photograph (file size: 10 kb - 200 kb),		
	Candidate's Signature (file size: 4kb – 30kb)and Thumb Impression(file size: 3kb – 30		
	kb) in JPG/JPEG format. Category /PwD certificate, if applicable		
Step 3	Pay fee using SBI/Canara/HDFC Bank Payment Gateway through Debit Card/Credit		
	Card/Net-Banking/UPI and keep proof of fee paid. In case the Confirmation Page is		
	not generated after payment of fee, then the transaction is cancelled and amount will		
	be refunded to the candidate's account. However, the candidate has to make		
	another transaction, in case the Confirmation Page is not generated.		
❖ Do	ownload, save and print copies of Confirmation Page after successful remittance of fee		
an	d keep copies safely for future reference.		
	the 3 Steps can be done together or in separate sittings.		
Note:			

Note:

- The final submission of Online Application Form will remain incomplete if Step-3 is not complete. Such forms will stand rejected and no correspondence on this account will be entertained.
- No request for refund of fee once remitted by the candidate will be entertained by NTA under 2. any circumstances.
- The entire application process of ICAR-AIEEA (UG)-2022 is online, including uploading of scanned 3. images, Payment of Fees, and Printing of Confirmation Page. Therefore, candidates are not required to send/submit any document(s) including Confirmation Page to NTA/ICAR through Post/ Fax/ E-mails /by Hand.

4.5 Application Fee Payable by the Candidates of Various Categories:

General/Unreserved	Rs. 800/-
OBC-NCL*/ UPS**/EWS***	Rs. 770/-
SC/ ST/ PwBD / Third Gender Rs. 400/-	
Applicable Service/Processing charges & GST are to be paid by the candidate.	

^{*} Other Backward Classes-Non Creamy Layer as per the central list of Other Backward Classes available on National Commission for Backward Classes (NCBC), Government of India website www.ncbc.nic.in. Only the candidates falling in this list may mention OBC in the Category Column. State list OBC candidates who are not in OBC-NCL (Central List) must choose General/Unreserved.

4.6 Method of Fee Payment

After completing Step 2 of Online Application Form, candidates may remit the examination fee (Step 3) by choosing the following options:

- 1. Through Debit/Credit card Candidates need to check the validity of the Debit/Credit Card, while logging on to website for submitting Application Form. Candidate should enter the information asked for and make the required payment through Debit/Credit Card.
- 2. Through Net Banking Check the balance in account and keep all credentials ready while logging on to website for submitting Application Form. Candidate should Login with his/her credentials of net banking and make payment through Net Banking.
- 3. Through UPI.

Note: In case, the fee payment status is not 'OK' the candidates are advised as following:

- 1. If the fee is paid through credit/debit card and status is not OK, it means the transaction is cancelled. Therefore, such candidates have to pay the fee once again and ensure the OK fee status.
- 2. For cancelled transactions, the amount will, automatically, be refunded to concerned credit/debit card within 15 days of last date of submission of Application Form.

Generation of Confirmation Page confirms the final submission of Application Form. If Confirmation Page has not been generated, this means that Application Form has not been submitted successfully.

NOTE: The fee difference on account of change of category by the candidate during correction of particulars in online application form shall have to be paid mandatorily by the candidate.

^{**} Candidates of Remote and Underprivileged States must check their eligibility.

^{***}As per the OM No. 20013/01/2018-BC-II dated January 17, 2019 issued by the Ministry of Social Justice and Empowerment and the OM No. 12-4/2019-U1 dated 17.01.2019 regarding implementation of reservation for Economically Weaker Sections (EWSs) for admission in Central Educational Institutions or as per Govt. of India's latest directives to this effect.

4.7 Instructions to be followed while Applying

Step I: Registration

Fill in the basic information and note down the system generated Application No.

- (i) Candidate's Name/ Mother's Name/ Father's Name:

 Provide Candidate's Name, Mother's Name, Father's Name as given in the Secondary
 School Examination or equivalent Board/ University Certificate in capital letters
- (ii) Date of Birth: dd/mm/yyyy

 Provide Candidate's date of birth as recorded in Secondary School Examination or equivalent Board certificate.
- (iii) Mobile Number and e-mail Address:

 Candidate must provide his/her own Mobile Number and e-mail address.

Note: Only one e-mail address and one Mobile Number are valid for one application

Step II: Complete the Application Form

Fill in the complete Application Form

- (i) Other Backward Classes (OBC)- Non Creamy Layer as per the central list of Other Backward Classes available on National Commission for Backward Classes (NCBC), Government of India website (www.ncbc.nic.in). Thus, the candidates falling in this list may mention OBC in the Category Column. State list OBC Candidates who are not in OBC-NCL (Central List) must choose General.
- (ii) Economically Weaker Section (EWS) As per the *OM No. 20013/01/2018-BC-II* dated January 17, 2019 issued by the *Ministry of Social Justice and Empowerment and the OM No. 12-4/2019-U1* dated 17.01.2019 as well as the *Letters No 35-2/2019-T.S.I* dated 21.01.2019, 01.02.2019, 04.02.2019 and 15.02.2019 of *MHRD Department of Higher Education regarding implementation* of reservation for Economically Weaker Section (*EWS*) for admission in Central Educational Institutions or as per Govt. of India's latest directives to this effect.
- (iii) Provide complete postal address with PIN Code (Mailing Address as well as Permanent Address) for further correspondence. PIN code of Correspondence Address should be given in the space provided for this purpose.

Note: The NTA shall not be responsible for any delay/loss in postal transit or for an incorrect Correspondence address given by the Applicant in the Application Form.

- (iv) Choice of Examination Cities: The candidate should select any four cities of their choice for examination of ICAR-AIEEA (UG)-2022 given at Annexure I.
- (v) Under no circumstances the choice of cities for Centre and ICAR-AIEEA-UG subject filled in the Application Form shall be changed by the NTA.

Step III: Uploading of scanned photograph, signature and Thumb Impression

(i) Candidate's Photograph

- The photograph must be taken recently. Photograph should not be with cap or goggles. 80% of the face should be clearly visible, with a white background.
- Spectacles are allowed if being used regularly.
- Polaroid and Computer-generated photos are not acceptable.
- Applications not complying with these instructions or with unclear photographs are liable to be rejected.
- Candidates may please note that if it is found that photograph uploaded is fabricated
 i.e. de-shaped or seems to be hand-made or computer made, the form of the candidate
 will be rejected and the same would be considered as using unfair means and the
 candidate would be dealt with accordingly.
- Application without photograph shall be rejected. The photograph need not be attested.
- Candidates are advised to take 6 to 8 passport size colour photographs with white background.
- Passport size photograph is to be used for uploading on Online Application Form and also for pasting on Attendance Sheet at the examination centre.
- The candidate should scan his/her passport size photograph for uploading. File size must be between 10 kb to 200 kb.

(ii) Candidate's Signature

The candidates are required to upload their full signature in **running handwriting** in the appropriate box given in the Online Application Form. Writing full name in the Box in Capital letters would not be accepted as signature and the Application Form will be rejected. Further, unsigned Online Application Forms will also be rejected.

- The candidate should put his full signature on white paper with Black Ink pen and scan for uploading.
- File size must be between 4 kb to 30 kb.

Note: Candidate must ensure that the uploaded images are clear and proper.

(iii) Candidate's Thumb Impression

- The candidates are required to upload their Thumb Impression in the appropriate box given in the Online Application Form.
- Males have to use Left Thumb Impression and Females have to use Right Thumb Impression
- File size must be between 3 kb to 30 kb.

Step IV: Payment of Fee and Status of receipt of Online Application Form with Fee

The final Confirmation of payment of Fee and the receipt of online transaction will be displayed in the Confirmation Page of AIEEA-UG (2022) application. The candidature of the candidate, whose fees has not been received up to the prescribed last date, will not be considered for the examination. In case the candidate has paid the fee but is still not able to download the Confirmation Page, the candidate should approach the Help Line between 10.00 am and 5.00 pm on working days with the following documents for correction and considering his/her candidature for the examination.

- (i) Proof of fee paid (Photocopy of transaction slip of fees paid through Debit/Credit Card and Net Banking). In case, the fee has not been remitted within the prescribed last date, the application would be treated as incomplete/unsuccessful and it shall not be considered.
- (ii) The fee difference on account of change of category by the candidate during correction of particulars in online application form shall have to be paid mandatorily by the candidate.
- (iii) No request regarding non-receipt of Online Application Form/Fee would be entertained by the NTA after the specified date.
- (iv) Candidates are advised to keep visiting the NTA website regularly for latest updates. Candidates should check their mailbox for the given e-mail IDs and SMS in their registered Mobile Number for latest updates and information.

(a) Check List for filling the Online Application Form:

The candidates are advised to ensure the following points before filling the Online Application Form:

- (i) That they fulfill the eligibility conditions for the Test as prescribed under the heading 'General Eligibility Criteria' and 'Age Limit'.
- (ii) That they have filled their **category** *viz. General/OBC* (*Non-Creamy Layer*)/SC/ST/EWS/PwBD/Third Gender, in the relevant column correctly.
- (iii) That they have selected their domicile state code (Annexure-II) carefully.
- (iv) That the *Person with Disability (PwBD)* candidate has selected the relevant column inthe Online Application Form.
- (v) That they have downloaded and kept a Printout of Application Form (ConfirmationPage) for their own record and **future** usage.

(b) Important Points to Note:

- (i) In order to appear in ICAR-AIEEA (UG)-2022, the candidates are required to apply 'online'. The Application Form other than online mode shall not be accepted.
- (ii) The Candidates should fill their complete postal address with PIN Code for further correspondence. The NTA/ICAR shall not be held responsible for any loss due to incorrect address given by the applicant in the Online Application Form.

- (iii) The Candidate must ensure that e-mail address and Mobile Number provided in the Online Application Form are their own (which cannot be changed later) as communication may be sent by NTA through e-mail or SMS.
- (iv) The Candidate should not give the postal address, Mobile Number or e-mail ID of Coaching Centre in the Online Application Form.
 In order to appear in ICAR-AIEEA (UG)-2022, the candidates are required to apply 'online'. No change will be accepted through offline mode i.e. through fax/application including e-mail etc.
- (v) Online submission of application may be done by accessing the NTA official website: https://icar.nta.nic.in/.
- (vi) The candidates, before submitting the Online Application Form, shall ensure their eligibility to appear in the test. The candidate is not required to give any option for Agricultural Universities for admission at the time of filling up online Application Form. The admission/allotment of seat will be made through online counseling on the basis of merit-rank and fulfillment of other eligibility requirements.
- (vii) Online Application Form cannot be withdrawn once it is submitted successfully.
- (viii) A candidate is allowed to submit only one Application Form. If a candidate submits more than one Application Form, the candidature is likely to be cancelled.
- (ix) Request for change in any particular(s) in the Application Form shall not be entertained under any circumstances.

Note: However, a chance will be given to the candidates to correct / modify / edit some of the particular(s) of the Application Form online only, through the correction window.

- (x) The Centres (Cities) indicated for the entrance examination by a candidate is only an option. The actual Centre and shift shall be allotted by NTA and it shall be final. No correspondence in this regard shall be entertained. It is mandatory for candidates to select all four choices.
- (xi) Selection of a candidate in the test is provisional subject to being found otherwise eligible for admission.
- (xii) In case a candidate is found providing incorrect information or the identity is proved to be false at any time in the future, the candidate shall face penal action as per the law.
- (xiii) The Candidates are not required to send/submit the Confirmation Page of Online Application Form to the NTA/ICAR. However, they are advised to retain the following documents with them as reference for future correspondence:
 - Copy of the Confirmation Page of Online Application Form.
 - Proof of fee paid
 - Photographs (same as uploaded on the Online Application Form)
- (xiv) The name on the Govt. photo ID must match with the name as shown on the Admit Card. If the name has been changed due to events such as marriage, candidate must show the relevant document like Marriage Certificate/Divorce/Decree/Legal Name Change Document at the time of examination.
- (xv) In case of any technical issue or due to a natural disaster, if an exam in a particular

- shift/subject has to be rescheduled, NTA may follow the process of normalization of the two test forms as per the policy (*Annexure-X*).
- (xvi) <u>If a candidate at any stage is found to have furnished incorrect information or deliberately suppressed any material information, his/her candidature/admission will be rejected/cancelled as soon as it comes to the notice of either NTA or ICAR or the university concerned.</u>

(c) Provision of Aadhaar:

The Aadhaar number is only one of the types of identification and is not mandatory. Candidates may also enter Passport number, Ration Card number, Bank Account number or any other valid Government identity number.

CHAPTER-5

5.1 Admit Card for AIEEA (UG)-2022

- The Admit Card is issued provisionally to the candidates, subject to their satisfying the eligibility conditions.
- The candidate has to download the Admit Card from the NTA website and appear for the Examination at the given Centre strictly as per the Date and Shift (Timing) indicated on the Admit Card.
- No candidate will be allowed to appear at the examination center, on Date and Timings other than that allotted to them in their Admit card.
- The candidates are advised to read the instructions on the Admit Card carefully and follow them during the conduct of the examination.
- In case of any discrepancy in the particulars of the candidate or his/her photograph and signatures shown in the Admit Card and Confirmation Page, the candidate may immediately approach the NTA Help Line between 10:00 am and 5:00 pm. In such cases, candidates would appear in the examination with the already downloaded Admit Card. However, NTA will take necessary action to make correction in the record later.

The Examination City Centre, once opted, shall not be changed. The admit card will be uploaded on NTA website www.nta.ac.in, https://icar.nta.nic.in. Please check the admit card carefully for your Roll No., Name, Subject, Date of Birth, Gender, Examination Centre Name, City, and Category, etc. Incase of any problem related to Admit card, please contact the given helpline numbers between 10:00 am and 5:00 pm.

Note:

- a. Candidate may please note that Admit Cards will not be sent by post.
- b. In no case, the duplicate Admit Card for AIEEA(UG)-2022 would be issued at the Examination Centres.
- c. Candidate must not mutilate the Admit Card or change any entry made therein.
- d. Candidates are advised to preserve their Admit Cards in good condition for future reference and verification during Counseling.
- e. No Admit Card shall be issued to the candidates whose Applications are found to be incomplete for any reasons (including indistinct/ doubtful photographs/unsigned Applications.
- f. Issue of Admit Cards, however, shall not necessarily mean acceptance of eligibility which shall be further scrutinized at subsequent stages of admission process.

CHAPTER-6 CONDUCT OF THE EXAMINATION

6.1 Important Instructions for the Candidates

Candidates MUST bring the following documents on the day of examination at the test centre. Candidates who will not bring these will not be allowed to appear in the examination.

- I. Print copy of Admit Card downloaded from NTA website.
- II. One passport size photograph (same as uploaded on the Online Application Form) for pasting on the specific space in the attendance sheet at the Centre during the Examination.
- III. Any one of the authorized Govt. photo IDs (original, valid and non-expired), viz. PAN card/Driving License/ Voter ID/ Passport/ Aadhaar Card (With photograph)/ Aadhaar Enrolment No/ Ration Card.
- IV. PwBD certificate issued by the Competent Authority, if claiming the relaxation under PwBD category.

Note: The name on the photo identification must match with the name as shown on the Admit Card. If the name has been changed due to events such as marriage, candidate must show the relevant document like Marriage Certificate/Divorce/Decree/Legal Name Change Document at the time of examination.

- 1. The candidates shall report at the Examination Centre at the time indicated on their respective Admit Cards.
- 2. Registration desk will close 30 minutes prior to commencement of the examination. Candidates shall not be permitted to enter the Examination Centre after the gate closing time indicated on the Admit Card.
- 3. The candidates are advised to read the instructions on the admit card carefully and follow them during the conduct of the examination.
- 4. A seat indicating Roll No. will be allotted to each candidate. Candidates should take their seat immediately after opening of the examination hall. If the candidates do not report in time due to any reason i.e. traffic jam, train/bus delay etc., they are likely to miss some of the general instructions to be announced in the Examination Rooms/Halls. The NTA shall not be responsible for any delay.
- 5. The candidate must show, on demand, the Admit Card downloaded/printed from the NTA website for admission in the examination room/hall. The Test Centre Staff on duty is authorized to verify the identity of candidates and may take steps to verify and confirm the identifying credentials. Candidates are requested to extend their full cooperation. A candidate who does not possess the valid Admit Card shall not be permitted for the examination under any circumstances by the Centre Superintendent. Candidates should find and sit on their allocated seat only. Any candidate found to have changed room/hall or the seat on his/her own other than allotted would be considered as a case of Unfair Means and the candidature shall be cancelled and no plea would be accepted.

- 6. The candidate should ensure that the question paper available on the computer is as per the Subject opted by him/her in the application form and as indicated on the Admit Card. In case, the Subject displayed on the computer is different from the one opted by him/her, the same must be immediately brought to the notice of the Invigilator concerned.
- 7. Candidates are not allowed to carry any baggage inside the Examination Centre. NTA will not be responsible for any belongings stolen or lost at the premises.
- 8. Candidate shall appear in the examination at the Centre, at own cost on Date and shift as indicated intheir Admit Card issued by the NTA. Under no circumstances the choice of cities for centre and shift provided in the Admit Card shall be changed.
- 9. No candidate, without the special permission of the Centre Superintendent or the Invigilator concerned, will leave his/her seat or Examination Room/Hall until the full duration of the paper is over. Candidates must follow the instructions strictly as instructed by the Centre Superintendent/Invigilators. Candidates should not leave the room/hall without handing over their rough sheets to the Invigilator on duty in the Room/Hall.
- 10. Candidates should not be in possession of any material listed in the list of prohibited material.
- 11. All calculations/writing work are to be done only in the rough sheet provided at the centre in the examination Room/Hall and on completion of the test, candidates must hand over the rough sheets to the Invigilator on duty in the Room/Hall.
- 12. The candidates must sign and paste the photograph on the Attendance Sheet at the appropriate place.
- 13. The candidates are governed by all Rules and Regulations of the NTA with regard to their conduct in the Examination Hall. All cases of **Unfair means** will be dealt with as per rules.

6.2 Prohibited Materials

Candidates are not allowed to carry any textual material, Calculators, Docu Pen, Slide Rules, Log Tables and Electronic Watches with facilities of calculator, printed or written material, bits of papers, mobile phone, Blue-tooth devices, pager or any other electronic gadget/ device etc.

- The candidates are prohibited to bring any kind of electronic gadgets/device in the examination room/hall.
- If any candidate is in possession of any of the above item, the same will be seized, his/her candidature treated as unfair means and this will lead to cancellation of his/her current examination besides debarring him/her from appearing in future examination(s).
- Smoking, chewing gutka, spitting etc. in the Examination Room/Hall is strictly prohibited.
- Instrument/Geometry/Pencil box, Handbag, Purse, Any kind of Paper/ Stationery, Eatables/snacks and Tea/coffee/cold drinks/Water (loose or packed), Mobile Phone/ Ear Phone/Microphone/Pager, Calculator, Camera, Tape Recorder, any metallic item or electronic gadgets etc. are NOT allowed in the examination Room/Hall.

Diabetic students will be allowed to carry eatables like sugar tablets/fruits (like banana/ apple/orange) and transparent water bottle to the examination hall. However, they will not be allowed to carry packed foods like chocolate/candy/sandwich etc.

6.3 Unfair Means

Definition:

Unfair Means practice is an activity that allows a candidate to gain an unfair advantage over other candidates.

It includes, but is not limited to:

- a) Being in possession of any item or article which has been prohibited or can be used for unfair practices including any stationery item, communication device, accessories, eatable items, ornaments, or any other material or information relevant or not relevant to the examination in the paper concerned;
- b) Using someone to write examination (impersonation) or preparing material for copying;
- c) Breaching examination rules or any direction issued by NTA in connection with the exam from time to time;
- d) Assisting other candidates to engage in malpractices, giving or receiving assistance of any kind directly or indirectly or attempting to do so;
- e) Contacting or communicating or trying to do so with any person, other than the Examination Staff, during the examination time in the Examination Centre;
- f) Threatening any of the officials connected with the conduct of the examination or threatening any of the candidates;
- g) Using or attempting to use any other undesirable method or means in connection with the examination:
- h) Manipulation and fabrication of online documents viz. Admit Card, Rank Letter, Self-Declaration, etc.
- i) Providing false/fake/incorrect document, or furnishing false, incorrect, or incomplete information, in order to avail the benefit of reservation;
- j) Forceful entry in /exit from Examination Centre/Hall;
- k) Use or attempted use of any electronic device after entering the Examination Centre;
- I) Affixing/uploading of wrong/morphed photographs/signatures on the Application Form/Admit Card/Pro forma;
- m) Creating obstacles in smooth and fair conduct of the examination.
- n) Availing of the services of a scribe and/or compensatory time, without possessing the extent of disability that warrants the use of a scribe and/or grant of compensatory time;
- o) Any other malpractices declared as Unfair Means by the NTA

Punishment for using Unfair Means practices

During the course of, before, or after the examination if a candidate indulges in any of the above or similar practices, his/her candidature will be cancelled and he/shall will be liable to be debarred from taking examination conducted by NTA either permanently or for a specified period according to the nature of the offence.

CHAPTER-7 PROCEDURE OF DECLARATION OF RESULT

7.1 Display of Attempted Question Paper and Provisional Answer Key for Challenges

- The NTA will display Attempted Question Paper along with Provisional Answer Key of the
 questions on the NTA website www.nta.ac.in, https://icar.nta.nic.in/ to provide an opportunity
 to the candidates to challenge the Answer Key. The Answer Keys are likely to be displayed for
 three days.
- The Candidates will be given an opportunity to make a challenge online against the Answer Key on payment of a non-refundable fee of Rs.200/- per question challenged as processing charges.
- The NTA will also display the recorded responses of all the candidates and their attempted question paper on the NTA website prior to declaration of result. The recorded responses are likely to be displayed for **three days.**
- Decision of NTA on the challenges shall be final and the result will be declared on the basis of final answer keys.

7.2 Declaration of Result

- The result of the AIEEA (UG)-2022 Examination will be placed on the NTA website www.nta.ac.in, https://icar.nta.nic.in/. No separate intimation will be made to candidates, who fail to qualify in this examination. No queries in this regard, whatsoever, will be entertained from such candidates.
- All announcements related to the conduct of Competitive examination including issue of examination notification, admit card information, examination result would be available at NTA website www.nta.ac.in, https://icar.nta.nic.in/.
- The candidates are advised to be vigilant about the announcements on the NTA websites as the NTA would not be responsible for non-receipt of any information.
- Single overall merit-rank list shall be prepared by ICAR. In the event of tie/candidates getting
 equal marks in the Entrance Examination, relative merit will be determined in the following
 order:
 - (i) on the basis of marks obtained in the main subjects Mathematics (PCM)/Biology (PCB)/Agriculture (ABC/PCA) in AIEEA-UG Examination.
 - (ii) The candidate scoring less negative marks will be rated higher in merit.
 - (iii) The candidate higher in age would be rated higher in merit.
 - (iv) The candidate with higher percentage/CGPA score in Class X examination would be rated higher in merit.
- Category-wise final merit list for counseling shall be prepared based on the reservation category information given by the candidate in Online Application Form.
- The result of the entrance examination would be available in terms of overall merit-rank obtained by the candidate declared eligible for registration and choice filling for counseling.
- No separate intimation about non-selection in AIEEA (UG)-2022 examination and marks

obtained therein, will be sent to the candidate and no correspondence (Letter/Fax/E-mail, etc.) in this regard will be entertained.

7.3 NTA process of Error and Scoring related Exception Handling

As per AIEEA-UG specifications all questions in the test papers are MCQs with only one correct answer. If any anomaly or discrepancy is found during key verification, it shall be addressed in the following manner:

- 1. If more than one option are found to be correct post challenge or during key verification Marks tobe awarded to only those candidates who have marked any of the correct options.
- 2. If all options are found to be correct Full marks to be awarded to all candidates.
- 3. If none of the options is correct/Question is found to be wrong/invalid Question to be dropped and full marks to be awarded to all candidates.

7.4 Percentile score and Normalization procedure:

- (i) For multi-shift papers, raw marks obtained by the candidates in different shifts/sessions will be converted to NTA Score (percentile).
- (ii) The detailed procedure on NTA Score being adopted is available at **Annexure-X** under Normalization procedure based on Percentile Score.
- (iii) In case a subject test is conducted in multi-shifts, NTA Score will be calculated corresponding to the raw marks obtained by a candidate. The calculated NTA Score for the Raw Marks for all the shifts/sessions will be merged for further processing for deciding the allocation.
- (iv) Candidates scoring above zero marks/percentile would be eligible to register for counseling, as there is no cut off for any of the category.

7.5 No Rechecking or Re-evaluation Policy

No representation for re-evaluation/re-checking of answer scripts shall be entertained after the declaration of results, because candidates are given opportunity to evaluate their own recorded responses and challenge discrepancies, if any before finalizing final answer key and declaration of the result.

7.6 Counseling

Candidates declared eligible for registration and choice filling for online counseling by the ICAR will only be considered for allocation of subject/seat and the Agricultural University. The schedule for counseling will be notified separately on the ICAR website (www.icar.org.in /www.icarexam.net) after declaration of result. The admission and scholarship would be granted only when the candidate seeks admission through counseling conducted by the ICAR.

CHAPTER-8 Miscellaneous Provisions

8.1 Common Services Centres/Facilitation Centres

Candidates, who are not well conversant to submit the online application due to various constraints, can use the services of Common Services Centre, Ministry of Electronics and Information Technology, Government of India under the Digital India initiatives of Hon'ble Prime Minister. The Common Services Centre (CSC) scheme is a part of the ambitious national e-Governance Plan (NeGP) of Government of India and is managed at each village panchayat level by a Village level Entrepreneur (VLE).

There are more than 1.5 lakhs Common Services Centres (CSC) across the country which will provide the desired support to candidates from urban as well as rural areas in online submission of application form and payment of fee through e-wallet. The list of the Common Services Centre is available on website: www.csc.gov.in.

8.2 Query Redressal System

National Testing Agency (NTA) has established a Query Redressal System (QRS), an online webenabled system developed by NTA.

- QRS is the platform based on web technology which primarily aims to enable submission of queries/grievances by the Registered Candidate(s) of ICAR AIEEA 2022 Examination with (24x7) facility for speedy and favourable redressal of the queries/grievances.
- A Unique Registration Number will be generated for tracking the status of the queries/grievances.

The Registered Candidate(s) are advised to use the online facility for speedy and favourable response before mailing their queries on the official e-mail id of ICAR i.e. icar@nta.ac.in

8.3 Correspondence with NTA

All the correspondence should preferably be addressed by e-mail. The e-mail query shall be addressed only if it is not anonymous and contains the name, postal address and contact number of the sender. An e-mail containing vague or general queries and other queries as contained in the Information Bulletin shall not be entertained. Queries shall not be entertained from person claiming to be representatives, associates or officiates of the applicant candidate. The following information shall not be revealed by phone or e-mail:

- a. Internal documentation/status.
- b. Internal decision making process of NTA. Any claim/counter claim thereof.
- c. Dates & venue of internal meetings or name of the staff/officers dealing with it.
- d. Any information which in the opinion of NTA cannot be revealed.

8.4 Weeding Out Rules

The record of AIEEA (UG)-2022 Examination at NTA would be available up to 90 days from the Date of declaration of Result of the Examination. The same would be weeded out thereafter.

8.5 Legal Jurisdiction

All disputes pertaining to the conduct of AIEEA (UG)-2022 Examination including Results shall fall within the jurisdiction of Delhi only. Further, any legal question arising out of the Examination shall be entertained only when raised within 30 days from the declaration of result.

The Director (Administration) of the NTA shall be the official by whose designation the NTA may sue or be sued.

ANNEXURE – I

LIST OF CITIES FOR ICAR (UG) 2022

S.NO.	State	City	City Code
1	ANDAMAN AND NICOBAR	PORT BLAIR	AN01
2		ANANTAPUR	AP01
3		CHIRALA	AP04
4		CHITTOOR	AP05
5		GUNTUR	AP07
6		KAKINADA	AP09
7	ANDHRA PRADESH	KURNOOL	AP10
8		NELLORE	AP11
9		RAJAHMUNDRY	AP13
10		TIRUPATHI	AP16
11		VIJAYAWADA	AP17
12		VISAKHAPATNAM	AP18
13		VIZIANAGARAM	AP19
14	ARUNACHAL PRADESH	ITANAGAR/NAHARLAGUN	AL01
15		DIBRUGARH	AM01
16	ACCANA	GUWAHATI	AM02
17	ASSAM	JORHAT	AM03
18		SILCHAR (ASSAM)	AM04
19		TEZPUR	AM05
20		ARRAH	BR09
21		BHAGALPUR	BR02
22	DULAD	DARBHANGA	BR04
23	BIHAR	GAYA	BR05
24		MUZAFFARPUR	BR06
25		PATNA	BR07
26		PURNEA	BR08
27	CHANDIGARH	CHANDIGARH/MOHALI	CH01
28	CHHATTISGARH	BHILAI NAGAR/DURG	CG01
29	CHHATTISGARH	BILASPUR(CHHATTISGARH)	CG02
30		RAIPUR	CG03
31	DELHI	DELHI/NEW DELHI	DL01
32	GOA	PANAJI/MADGAON	G001
33		AHMEDABAD/GANDHI NAGAR	GJ01
34		ANAND	GJ02
35	GUJARAT	MEHSANA	GJ08
36]	RAJKOT	GJ10
37		SURAT	GJ11
38		VADODARA	GJ12

39		AMBALA	HR01
40		FARIDABAD	HR03
41		GURUGRAM	HR04
42		HISSAR	HR05
43	HARYANA	KARNAL	HR06
44		KURUKSHETRA	HR07
45		PANIPAT	HR08
46		SONIPAT	HR09
47		YAMUNA NAGAR	HR10
48		HAMIRPUR(HIMACHAL PRADESH)	HP03
49		KANGRA / PALAMPUR	HP04
50	HIMACHAL PRADESH	MANDI	HP08
51		SHIMLA	HP06
52		SOLAN	HP07
53		UNA	HP09
54		JAMMU	JK02
55	JAMMU AND KASHMIR	SAMBA	JK03
56		SRINAGAR (J&K)	JK04
57		BOKARO STEEL CITY	JH01
58		DHANBAD	JH02
59	JHARKHAND	HAZARIBAGH	JH05
60		JAMSHEDPUR	JH03
61		RANCHI	JH04
62		BELAGAVI (BELGAUM)	KK02
63		BELLARY	KK03
64		BENGALURU	KK04
65		BIDAR	KK05
66		DAVANAGERE	KK06
67		DHARWAD /HUBBALLI(HUBLI)	KK10
68	KARNATAKA	GULBARGA	KK08
69		HASSAN	KK09
70		MANDYA	KK18
71		MANGALURU(MANGALORE)	KK12
72		MYSURU(MYSORE)	KK14
73		SHIVAMOGA(SHIMOGA)	KK15
74		TUMAKURU	KK16
75		UDUPI/MANIPAL	KK17
76		ALAPPUZHA /CHENGANNUR	KL01
77	KERALA	ERNAKULAM/ ANGAMALY/MOOVATTUPUZHA	KL04
78		IDUKKI	KL05
79		KANNUR	KL07
80		KASARAGOD	KL08

81		KOLLAM	KL09
82		KOTTAYAM	KL11
83		KOZHIKODE	KL12
84		MALAPPURAM	KL13
85		PALAKKAD	KL15
86		PATHANAMTHITTA	KL16
87		THIRUVANANTHAPURAM	KL17
88		THRISSUR	KL18
89	LADAKH	LEH	LL01
90		BHOPAL	MP03
91		GWALIOR	MP06
92	_	INDORE	MP07
93	MADHYA PRADESH	JABALPUR	MP08
94		SAGAR	MP12
95		SATNA	MP13
96		UJJAIN	MP15
97		AMRAVATI	MR03
98		AURANGABAD(MAHARASHTRA)	MR04
99		JALGAON	MR13
100		KOLHAPUR	MR14
101	MAHARASHTRA	MUMBAI/NAVI MUMBAI	MR16
102		NAGPUR	MR17
103		NANDED	MR18
104		NASHIK	MR19
105		PUNE	MR22
106	MANIPUR	IMPHAL	MN01
107	MEGHALAYA	SHILLONG	MG01
108	MIZORAM	AIZAWL	MZ01
109	NAGALAND	DIMAPUR	NL01
110		KOHIMA	NL02
111		BALASORE	OR02
112		BERHAMPUR-GANJAM	OR03
113	ODICITA	BHUBANESWAR	OR04
114	ODISHA	CUTTACK	OR05
115		DHENKANAL	OR06
116		ROURKELA	OR08
117		SAMBALPUR	OR09
118	PUDUCHERRY	PUDUCHERRY	PO01
119		AMRITSAR	PB01
120	PUNJAB	BHATINDA	PB02
121		JALANDHAR	PB04
122		LUDHIANA	PB05

123		PATIALA / FATEHGARH SAHIB	PB08
124		AJMER	RJ01
125		ALWAR	RJ02
126		BIKANER	RJ05
127		JAIPUR	RJ06
128	RAJASTHAN	JODHPUR	RJ07
129		КОТА	RJ08
130		SIKAR	RJ09
131		SRIGANGANAGAR	RJ10
132		UDAIPUR	RJ11
133	SIKKIM	GANGTOK	SM01
134		CHENNAI	TN01
135		COIMBATORE	TN02
136		CUDDALORE	TN03
137		KANCHIPURAM	TN05
138		KANYAKUMARI /NAGERCOIL	TN06
139		MADURAI	TN08
140		NAMAKKAL	TN10
141	TAMIL NADU	SALEM	TN11
142		THANJAVUR	TN12
143		THOOTHUKUDI	TN13
144		TIRUCHIRAPPALLI	TN14
145		TIRUNELVELI	TN15
146		TIRUVALLUR	TN34
147		VELLORE	TN18
148		VIRUDHUNAGAR	TN20
149		HYDERABAD/ SECUNDERABAD/RANGA REDDY	TL01
150	TELANGANA	KARIMNAGAR	TL02
151		KHAMMAM	TL03
152		WARANGAL	TL07
153	TRIPURA	AGARTALA	TA01
154		AGRA	UP01
155		ALIGARH	UP02
156		ALLAHABAD	UP03
157		BAREILLY	UP04
158		GHAZIABAD	UP07
159	UTTAR PRADESH	GORAKHPUR	UP08
160		JHANSI	UP10
161		KANPUR	UP11
162		LUCKNOW	UP12
163		MEERUT	UP14
164		MORADABAD	UP15
165		MUZAFFARNAGAR	UP16

166		NOIDA /GREATER NOIDA	UP09
167		VARANASI	UP18
168	LITTADAKHAND	DEHRADUN	UK01
169	UTTARAKHAND	HALDWANI	UK02
170		ROORKEE	UK06
171		ASANSOL	WB01
172		BURDWAN(BARDHAMAN)	WB02
173		DURGAPUR	WB04
174	WEST BENGAL	HOOGHLY	WB06
175		HOWRAH	WB07
176		KALYANI	WB08
177		KOLKATA	WB10
178		SILIGURI	WB11

Note:

- 1. The exact name/location of Examination venue in the Examination city centre will be notified later along with the Roll Number in accordance with the Application Number and Date of Birth and shall be available on NTA website www.nta.ac.in, https://icar.nta.nic.in
- 2. NTA reserves the right to allot a candidate nearby exam city, other than the one opted by him/her, if need be, depending on administrative exigencies.
- 3. NTA reserves the right to cancel/ merge any exam city/centre if need be, depending on administrative exigencies.

ANNEXURE II

DOMICILE STATE/UTs CODES

Sl. No.	Name of the State/UT	Code Number
1.	Andaman & Nicobar Islands (U.T.)	01
2.	Andhra Pradesh	02
3.	Arunachal Pradesh	03
4.	Assam	04
5.	Bihar	05
6.	Chandigarh (U.T.)	06
7.	Chhattisgarh	07
8.	Dadra & Nagar Haveli & Daman & Diu (U.T.)	08
9.	Delhi (U.T.)	10
10.	Goa	11
11.	Gujarat	12
12.	Haryana	13
13.	Himachal Pradesh	14
14.	Jammu & Kashmir	15
15.	Jharkhand	16
16.	Karnataka	17
17.	Kerala	18
18.	Lakshadweep (U.T.)	19

SI. No.	Name of the State/UT	Code Number
19.	Madhya Pradesh	20
20.	Maharashtra	21
21.	Manipur	22
22.	Meghalaya	23
23.	Mizoram	24
24.	Nagaland	25
25.	Odisha	26
26.	Puducherry (U.T.)	27
27.	Punjab	28
28.	Rajasthan	29
29.	Sikkim	30
30.	Tamil Nadu	31
31.	Tripura	32
32.	Uttarakhand	33
33.	Uttar Pradesh	34
34.	West Bengal	35
35.	Telangana	36
36.	Ladakh (U.T)	37

ANNEXURE-III

Degree Programmes for Admission through AIEEA (UG)-2022

Subject Code No.	Degree Programme for Admission
01	B.Sc. (Hons.) Agriculture
02	B.Sc. (Hons.) Horticulture
03	B.F.Sc.
04	B.Sc. (Hons.) Forestry
05	B.Sc. (Hons.) Community Science
06	Food Nutrition and Dietetics*
07	B.Sc. (Hons.) Sericulture
08	B. Tech. Agricultural Engineering
09	B. Tech. Dairy Technology
10	B. Tech. Food Technology
11	B. Tech. Bio- Technology

^{*} Subject to accreditation by National Agricultural Education Accreditation Board.

Eligibility Qualifications at 10+2 Examination for Degree Programmes

Code No	Degree Programme for Admission	Subjects which the candidate must have passed in 10+2 Examination	Subjects to be attempted in the Entrance Examination
01	B.Sc. (Hons.) Agriculture	PCB/PCMB/ PCM/Inter-Agriculture	PCB/PCM/PCA/ABC
02	B.Sc. (Hons.) Horticulture	PCB/PCMB/PCM/Inter-Agriculture	PCB/PCM/PCA/ABC
03	B.F.Sc.	PCB/PCMB/ Inter-Agriculture	PCB/PCA/ABC
04	B.Sc. (Hons.) Forestry	PCB/PCMB/ Inter-Agriculture	PCB/PCA/ABC
05	B.Sc. (Hons.) Community Science	PCB/ PCMB/ PCM	PCB/PCM
06	Food Nutrition and Dietetics*	PCB/ PCMB/ PCM	PCB/PCM
07	B.Sc. (Hons.) Sericulture	PCB/ PCMB/ PCM	PCB/PCM
08	B. Tech. Agricultural Engineering	PCM/ PCMB	PCM
09	B. Tech. Dairy Technology	PCM/PCMB	PCM
10	B. Tech. Food Technology	PCM/PCMB	PCM
11	B. Tech. Bio- Technology	PCM/PCMB/PCB	PCM/PCB

^{*} Subject to accreditation by National Agricultural Education Accreditation Board.

P= PHYSICS C= CHEMISTRY

B= BIOLOGY M= MATHEMATICS

A= AGRICULTURE

Note: As per the V Deans Committee Report, Agril. Marketing & Co-operation subject has been dropped for Admission to UG degree program through ICAR- AIEEA-UG w.e.f. the Academic Session 2017-18.

- Candidates must ensure that they
 - 1. Fulfill eligibility criteria for choosing the subject combination.
 - 2. Attempt same combination in the test which they have selected in Application form.

ANNEXURE V (A)

List of ICAR accredited Bachelor's degree programmes and Colleges of RLBCAU Jhansi

Name of University & year of	Period of	College Period of		Bachelor Degree
Establishment	Accreditation		Accreditation	Programmes
Rani Lakshmi Bai central Agricultural University, Jhansi (2014)	From 17-08-2021 to 16-08-2026	College of Agriculture, RLBCAU, Jhansi	From 17-08-2021 to 16-08-2026	B.Sc. (Hons)-Agriculture
		College of Horticulture & Forestry, RLBCAU, Jhansi	Till 16-08-2026	B.Sc. (Hons)-Forestry B.Sc. (Hons)-Horticulture

ANNEXURE V (B)

List of ICAR accredited Bachelor's degree programmes and Colleges of Dr. RPCAU, Pusa

Name of University & year of	Period of	College	Period of	Bachelor Degree
Establishment	Accreditation		Accreditation	Programmes
Rajendra Agricultural	Five years w.e.f.	College of		B. Tech. (Agril.
University, Pusa, Samastipur,	28.03.2021 to	Agricultural		Engineering)
(Bihar) (1978)	27.03.2026	Engineering,		
		Samsatipur		
		College of Basic		B. Tech.
		Sciences and		(Biotechnology)
		Humanities,		
		Samsatipur		
		Tirhut College of		B.Sc. (Hons.)-
		Agriculture, Dholi,		Agriculture
		Muzaffarpur		

ANNEXURE VI

NUMERIC CODES FOR CLASS XII SCHOOL EDUCATION BOARDS/COUNCIL

S.No.	Education Boards/Council	Code
1.	Andhra Pradesh Board of Intermediate Education	01
2.	Assam Higher Secondary Education Council	02
3.	Bihar Intermediate Education Council	03
4.	Central Board of Secondary Education	04
5.	Chhattisgarh Madhyamik Shiksha Mandal	05
6.	Council for the Indian School Certificate Examinations	06
7.	Goa Board of Secondary and Higher Secondary Education	07
8.	Gujarat Secondary Education Board	08
9.	Haryana Board of School Education	09
10.	H.P. Board of School Education	10
11.	J&K State Board of School Education	11
12.	Jharkhand Academic Council	12
13.	Karnataka Board of School Education	13
14.	Kerala Board of Public Examinations	14
15.	Madhya Pradesh Board of Secondary Education	15
16.	Maharashtra State Board of Secondary and Higher Secondary Education	16
17.	Manipur Council of Higher Secondary Education	17
18.	Meghalaya Board of Secondary Education	18
19.	Mizoram Board of School Education	19
20.	Nagaland Board of School Education	20
21.	Orissa Council of Higher Secondary Education	21
22.	Punjab School Education Board	22
23.	Rajasthan Board of Secondary Education	23
24.	Tamil Nadu Board of Higher Secondary Education	24
25.	Tripura Board of Secondary Education	25
26.	U.P. Board of High School & Intermediate Education	26
27.	Uttarakhand Board of High School & Intermediate Education	27
28.	West Bengal Council of Higher Secondary Education	28
29.	National Open School	29
30.	Other Boards (Not specified above)	30
31.	Telangana Board of Secondary Education	31

Mode of Payment of Fee/ Service Provider and Bank Service Charges

After completing Step-3 of Online Application Form, candidates may remit the examination fee (Step -4) by choosing the following options:

Online Mode i.e. Debit/ Credit card, Net Banking and Unified Payment Interface (UPI) in HDFC Bank or SBI Bank or Canara Bank:

- Check the validity of the Debit/ Credit Card and keep it ready with you while logging on to website for submitting application form. Candidate should enter the information asked for and make payment through Debit/ Credit Card.
- Through Net Banking, check the balance in your account and keep all credentials ready with you while logging on to website for submitting application form. Candidate should Login with his/her credentials of net banking and make payment through Net Banking.

Please select any Mode of Payment/Service Provider (Service/Processing charges per transaction& GST (applicable @ 18 %) to be paid by the candidate):

S. No	Mode of Payment	HDFC BANK		CANARA BANK		STATE BANK OFINDIA		
1	Net Banking	HDFC	NIII ('harge		Canara Bank	NIL Charge	SBI	Rs 5.00+GST
		Other Banks	4.00 + GS	ST	Other Banks	5.00 +GST	Other Banks	
	All DebitCard	HDFC orOther	Transaction upto Rs 2000/-	0%	CanaraBank orOther	Only Rupay Card, No charge	Only Rupay Card, Nocharge	
2		Banks	Transaction above Rs 2000/-	0%	Banks			
3	CreditCard	Domestic	0.40% of Fee	+GST	Domestic	0.80% of Fee + GST	Domestic	0.80% ofFee+ GST (MinimumRs 11/-)
J		International	Nil Charç	je	International	2.35% of Fee+GST	Internation al	3.50% ofFee+ GST (MinimumRs 11/-)
4	Unified Payment Interface(UPI)	Nil Charge		Nil Charge	9	N	il Charge	

Note: In case, the fee payment status is not 'OK' the candidates are advised as following:-

- (i) If the fee is paid through credit/debit card and status is not OK, it means the transaction is cancelled. Therefore, such candidates have to pay the fee once again and ensure the OK fee status.
- (ii) For cancelled transactions, the amount will, automatically, be refunded by the concerned Bank to concerned credit/debit card within 15 days of last date of submission of Application Form.

2. Help lines:

(a) If Paying through State Bank of India (SBI):

SI.	Name	Email ID	Contact Number
1	Helpdesk	dgmcs.cc@sbi.co.in	18004253800
2	Helpdesk3	sbi.05222@sbi.co.in	08026599990
3	Customer Care	agmcustomer.lhodel@sbi.co.in	1800112211
4	Through SMS	Unhappy (add text)	8008202020

(b) If Paying through Canara Bank:

SI.	Name	Email ID	Contact Number
1	Helpdesk	pgsupport@billdesk.com/	(022)61060524/
		dssronoida@canarabank.com/	8700098336/
		cb18688@canarabank.com	7428206788/
			9535293631
	Complaint Management		(022)61060524/
2	Services	pgsupport@billdesk.com/	8700098336/
		dssronoida@canarabank.com/	7428206788/
		cb18688@canarabank.com	9535293631
3	Customer Care	pgsupport@billdesk.com/	(022)61060524/
		dssronoida@canarabank.com/	8700098336/
		cb18688@canarabank.com	7428206788/
			9535293631
4	Through SMS		(022)61060524/
			8700098336/
			7428206788/
			9535293631

(c) If Paying through HDFC Bank:

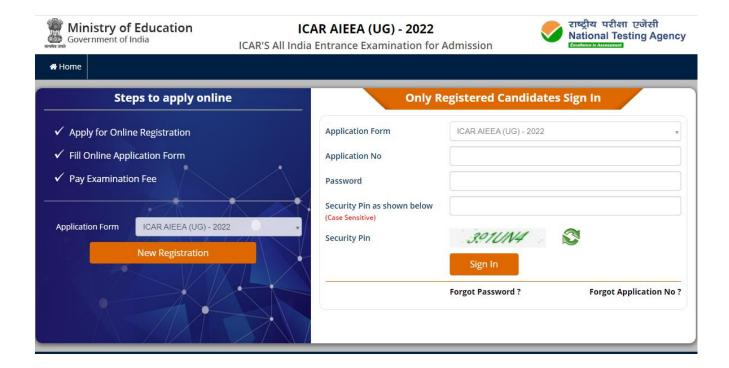
SI.	Name	Email ID	Contact Number
1	Shri Vikram Singh	vikram.singh4@hdfcbank.com	9799810080
2.	Amit Singh	amit.singh26@hdfcbank.com	7428869770
3	Shri Ripon Bhattacharjee	ripon.bhattacharjee@hdfcbank.com	9625031697

(d) NTA Helpdesk Contact details (incase the payment related issues are not resolved through the above mentioned Helplines of the concerned Bank/Payment Gateway Integrator):

Email: icar@nta.ac.in

Phone No.: 011-40759000, 011-69227700

Replica of AIEEA (UG)-2022 Application Form







National Testing Agency ICAR'S All India Entrance Examination for Admission **∰** Home Instructions and Procedure for online submission of Application Form Please read the instructions, procedure and Information Bulletin carefully before you start filling the Application Form. Candidate can apply for AIEEA (UG)-2022 'ON-LINE' only through official website. 3. Please ensure your eligibility as per the criteria laid down for AIEEA (UG)-2022 . **Examination Fees** The fee (in Indian Rupees) for AIEEA (UG)-2022 is as follows:

EXAMINATION FEE DETAIL

Other Backward Classes (OBC)-(NCL) & UPS/ EWS

SC/ST/PwD/ Third Gender

Rs. 400/

Apply For Fee payable for AIEEA (UG)-2022

Service Charges & Service Taxes (as applicable) will be charged extra by the Bank The fee is to be submitted through Net Banking/Debit/Credit Card.

General/Unreserved

- Application Procedure: Steps to be followed to apply online

Registration for Online Application Form and note down system generated Application Number. The candidate should supply all the details while filling the Online Application Form and is also required to create PASSWORD and choose Security Question and enter his/her Answer. After successful submission of the personal details, Application number will be generated and it will be used to complete the remaining Steps of the Application Form and will also be required for all future correspondence. For subsequent logins, candidate will be able to login directly with the respective system generated Application Number and created Password.

Step 2: Complete the Application Form: Candidate can login with the system generated Application Number and created Password for completing the Application Form

Upload Scanned Images of Candidate Photograph, Signature and Thumb Impression (Males - Left , Females - Right):

- 1. Scanned photograph and signature should be in JPG format. 2. Size of scanned photograph should be between 10 kb to 200 kb.
- 3. Size of scanned signature should be between 4 kb to 30 kb.
- 4. Size of scanned thumb should be between 3 kb to 30 kb.
- 5. Color photograph with white background.
- 6. Signature in blue/black ink on white paper.

Note : Upload the correct Photograph, Signature and Thumb Impression as the facility for correction in images will not be given.

Step 3: Pay Examination Fee using Net Banking/Debit/Credit Card):

Payment by Debit/Credit Card/Net Banking: The candidate has to select Debit/Credit Card/Net Banking option to pay the application fee and follow the online instruction to complete the payment of fee. After successful payment, candidate will be able to print the Confirmation Page. In case the Confirmation Page is not generated after payment of fee then the transaction is cancelled and amount will be refunded to the candidate's account. However the candidate has to make another transaction, in case the Confirmation Page is not generated.

Important Instructions about PASSWORD


- During registration, candidate will be required to choose PASSWORD and Security Question and its Answer. Candidate is advised to remember his/her password for all future logins.
- · The Password must be as per the following Password policy.
 - 1. Password must be 8 to 13 character long.
 - 2. Password must have at least one Upper case alphabet.
 - 3. Password must have at least one Lower case alphabet.
 - 4. Password must have at least one numeric value.
 - 5. Password must have at least one special characters eg.!@#\$%^&*-
- · For subsequent logins, candidate will be able to login directly with his/her respective system generated Application Number and the chosen Password.
- · Candidate is advised not to disclose or share his/her password with anybody. Neither NTA nor NIC will be responsible for violation or misuse of the password of a candidate.
- Candidate can change his/her passwords after login, if desired.
 - · Candidate should remember to log out at the end of his/her session so that the particulars of the candidate cannot be tampered or modified by unauthorized persons.
- How to reset your Password: The following options are available to reset Password
 - 1. Using Security Question & its Answer you chosen during Form filling
 - 2. Using a verification code sent via text message (SMS) to your Registered Mobile No.
 - 3. Using a reset link sent via Email to your Registered Email address.
- The Application Number printed on the computer generated Confirmation Page must be mentioned in all such correspondences. It is therefore essential to note down the application number printed on the Confirmation Page.

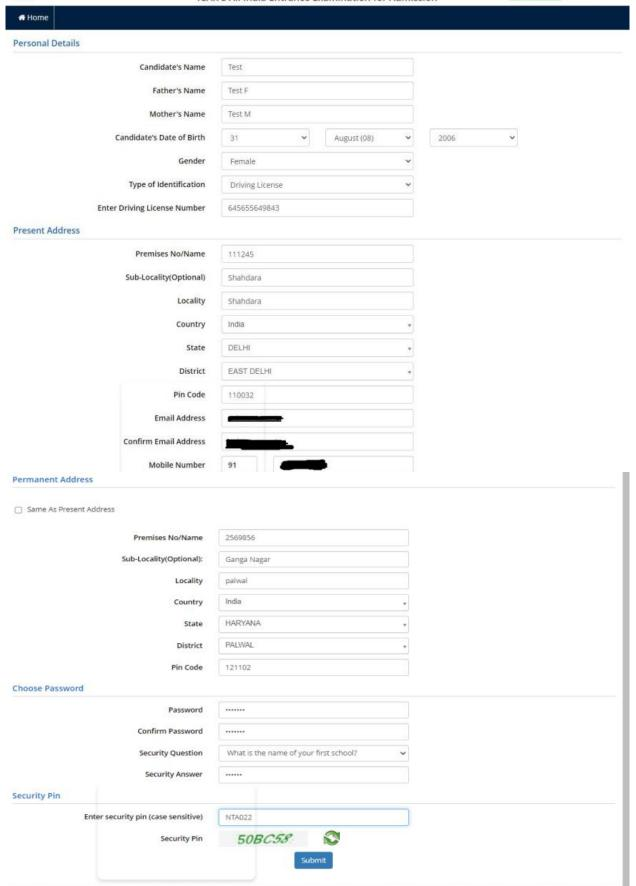
NOTE. Please fill the Application Form carefully as the facility for Correction will not be given.

☐ I have downloaded the Information Bulletin of ICAR AIEEA (UG) - 2022, read and understood all the Instructions therein as well as those mentioned above, and will fill up the online Application Form for the ICAR AIEEA (UG) - 2022 accordingly.




ICAR'S All India Entrance Examination for Admission







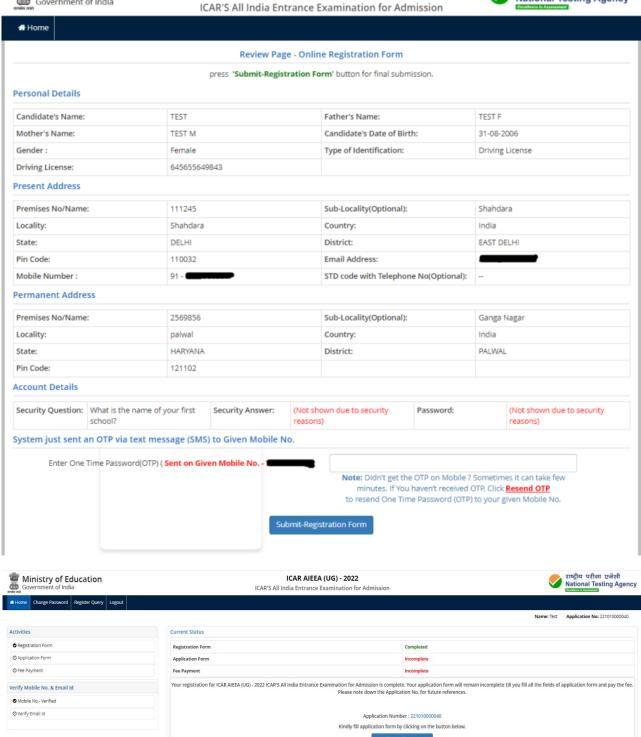


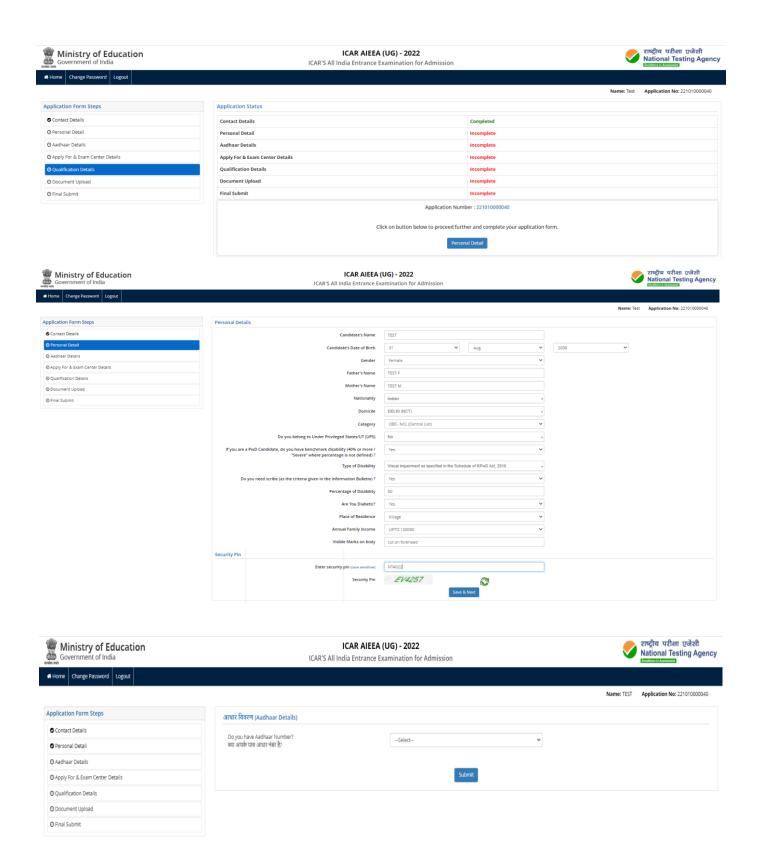
ICAR'S All India Entrance Examination for Admission

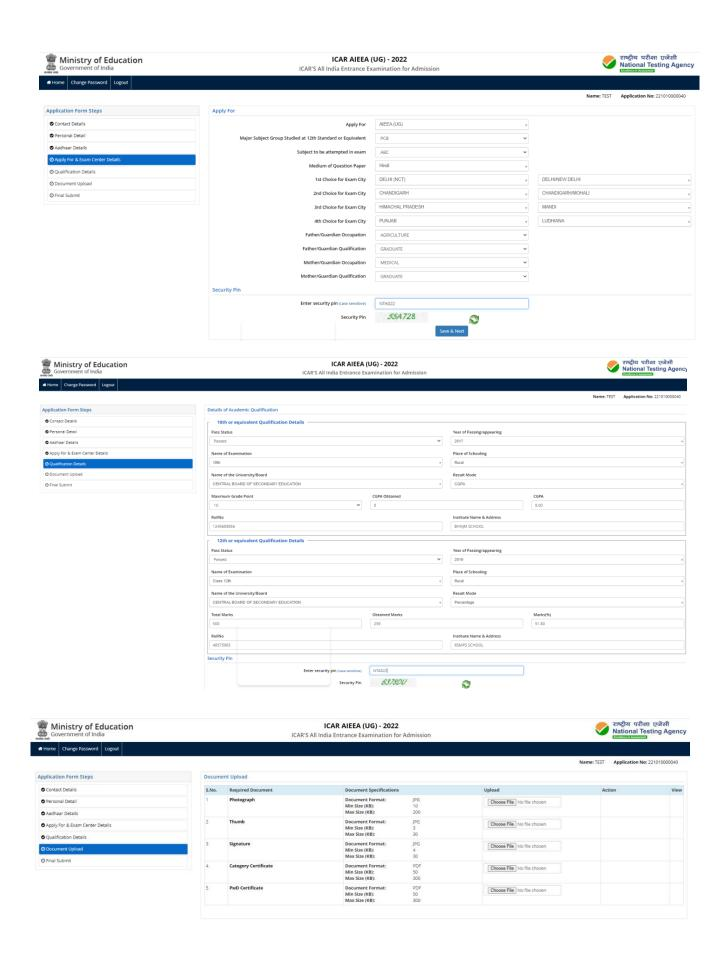
			Keview Pag	ge - Online Registration Form		
ersonal Details	you			efully. If you would like to change a ATION FORM' button or press 'Su		
Candidate's Name:		TEST		Father's Name:		TEST F
Mother's Name:		TEST M		Candidate's Date of Bi	rth:	31-08-2006
Gender:		Female		Type of Identification:		Driving License
Driving License:		64565564	9843	,,,,,,,,,,,,,,,,,,,,,,,,,,,,,,,,,,,,,,,		
resent Address						
Premises No/Name	K.	111245		Sub-Locality(Optional)		Shahdara
Locality:		Shahdara		Country:		India
State:		DELHI		District:		EAST DELHI
Pin Code:		110032		Email Address:		
Mobile Number :		Review Pag	je !!		Close	×
ermanent Addre	ess					
		и.		r the following informations carefully.	a by graning	anga Nagar
Premises No/Name			ou would like to change a	r the following informations carefully. any information entered, you may do s M' button or press 'Submit and Send O		anga Nagar dia
Premises No/Name Locality:			ou would like to change a	any information entered, you may do s		
Premises No/Name Locality: State:			ou would like to change a	any information entered, you may do s		dia
Premises No/Name Locality: State: Pin Code:		_	ou would like to change a	any information entered, you may do s		dia
Premises No/Name Locality: State: Pin Code: Account Details Security Question:	20	121102	ou would like to change a	any information entered, you may do s		dia
Premises No/Name Locality: State: Pin Code: Account Details	What is the name school?	121102 of your first	ou would like to change : EDIT REGISTRATION FORI	any information entered, you may do s M' button or press 'Submit and Send O (Not shown due to security	TP' button.	dia ALWAL (Not shown due to security
Premises No/Name Locality: State: Pin Code: Account Details Security Question: Particulars check	What is the name school?	121102 of your first	Security Answer:	any information entered, you may do s M' button or press 'Submit and Send O (Not shown due to security reasons)	Password:	dia ALWAL (Not shown due to security reasons)
Premises No/Name Locality: State: Pin Code: Account Details Security Question: Particulars check Godly verify all the p My Name	What is the name school?	of your first	Security Answer:	any information entered, you may do s M' button or press 'Submit and Send O (Not shown due to security reasons) ed correct information. No Change	Password:	dia ALWAL (Not shown due to security
Premises No/Name Locality: State: Pin Code: Account Details Security Question: Articulars check Sindly verify all the particulars My Name	What is the name school?	of your first low carefully an	Security Answer:	any information entered, you may do s M' button or press 'Submit and Send O (Not shown due to security reasons) ed correct information. No Change	Password:	dia ALWAL (Not shown due to security reasons)
Premises No/Name Locality: State: Pin Code: Account Details Security Question: Particulars check Gindly verify all the pin Gender Add Declaration I hereby declare mentioned there Result may be will information has	What is the name school? list to be verified be particulars listed be ther Name Mothers Mobile that I have filled up in. I further declar theld/ not declar been furnished in	of your first ow carefully and this application application this application	Security Answer: Security Answer: densure you have fille later Date of Birth Email ID pplication after carel particulars given by relature may automatic	(Not shown due to security reasons) If the examination are true to cally stand cancelled, in case it is ese terms and conditions as well ese terms as a condition as well ese terms and conditions as well ese terms and conditions as well ese terms and conditions as well ese terms as a condition as well ese terms and conditions as well ese terms as a condition as a con	Password: Will be permitted Bletin and fully use the best of my keeps of my	(Not shown due to security reasons) once Registration Form is Submitted or at inderstanding the provisions/ procedure knowledge and belief. I agree that my







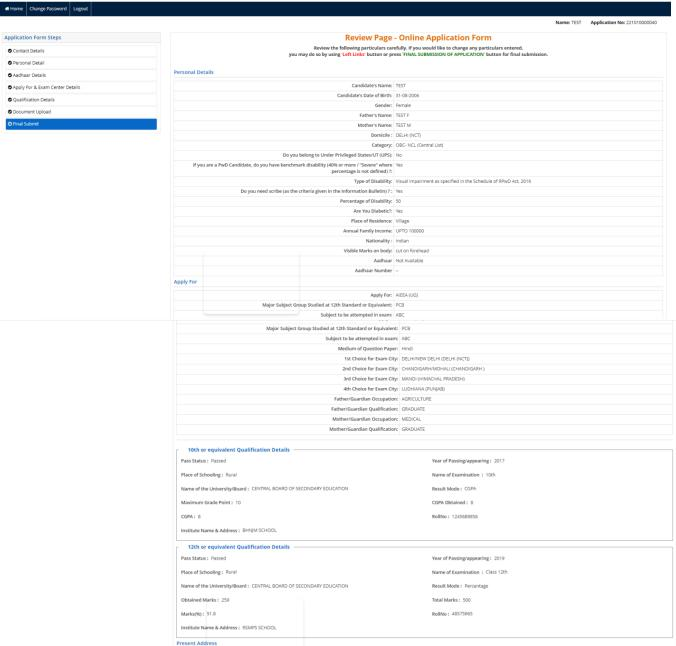






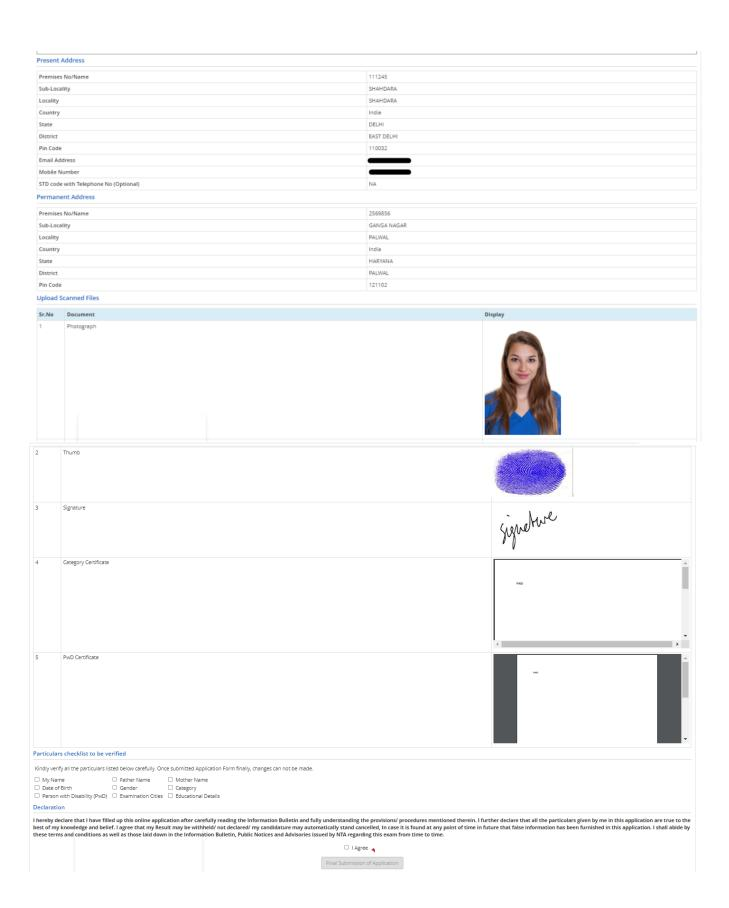
ICAR AIEEA (UG) - 2022 ICAR'S All India Entrance Examination for Admission

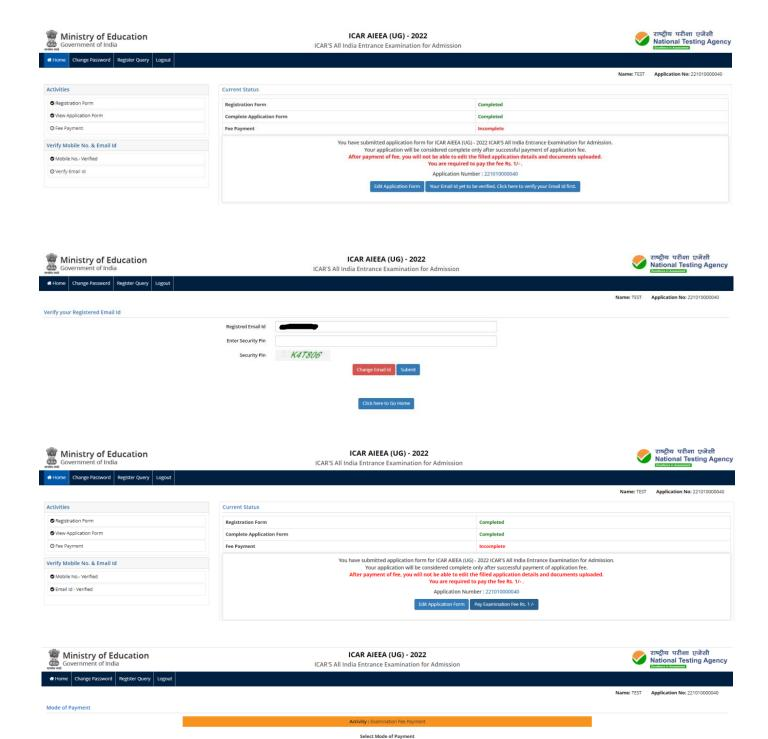




111245

Premises No/Name



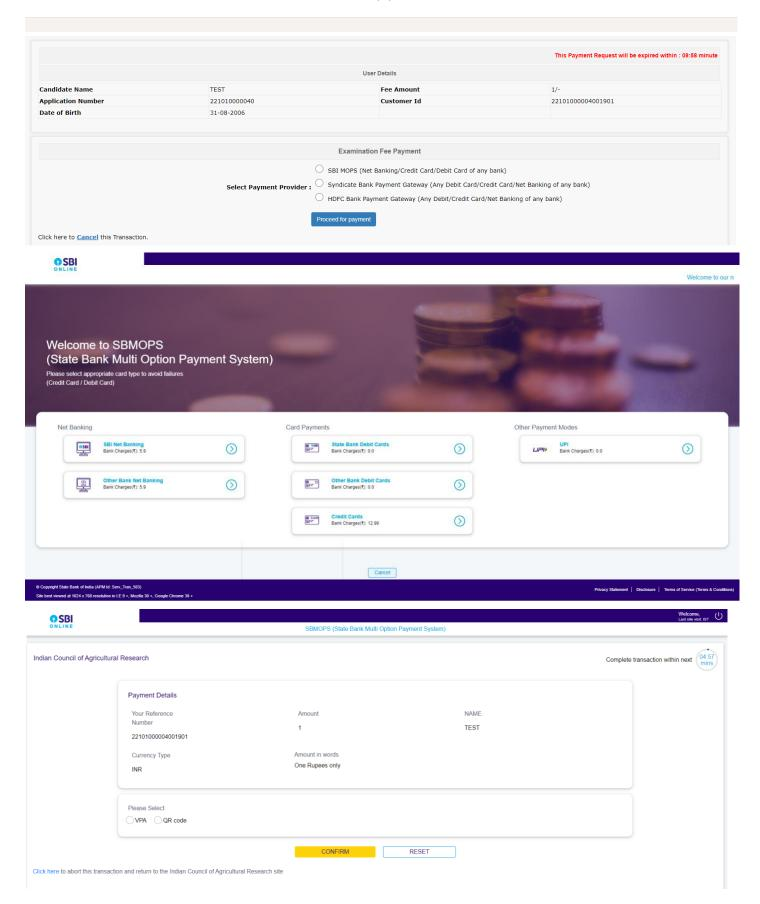


Online Payment

Note: Examination Fee can be deposited through Debit/Credit Card/Net Banking

Indian Council of Agricultural Research

AIEEA (UG) 2022



Activities

Registration Form

View Payment Details

Mobile No.- Verified • Email Id - Verified

ICAR AIEEA (UG) - 2022

ICAR'S All India Entrance Examination for Admission

राष्ट्रीय परीक्षा एजेंसी National Testing Agency

₩ Home Change Password Register Query Logout

Name: TEST Application No: 221010000040 Current Status Registration Form **Complete Application Form** Completed View Payment Details Completed You have completed all the steps of online Application Form.

Now download the confirmation page. **Download Confirmation Page** Download Confirmation Page Verify Mobile No. & Email Id

Ministry of Education
Government of India

ICAR AIEEA (UG) - 2022

ICAR'S All India Entrance Examination for Admission



Confirmation Page Application No. 221010000040 DO NOT SEND THIS PAGE TO NATIONAL TESTING AGENCY (NTA). CANDIDATE IS REQUESTED TO RETAIN THE PRINTOUT OF CONFIRMATION PAGE FOR FUTURE REFERENCE.

Personal Details

Personal Details				
Aadhaar	Not Available	Aadhaar Number		
Candidate's Name	TEST	Candidate's Date of Birth	31-08-2006	
Mother's Name	TEST M	Gender	Female	
Father's Name	TEST F	Nationality	Indian	
Category		OBC- NCL (Central List)		
Do you belong to Under Privileged State	es/UT (UPS)	No		
If you are a PwD Candidate, do you have	e benchmark disability (40% or more /	Yes		
"Severe" where percentage is not define	ed) ?			
Type of Disability		Visual impairment as specified in the Schedule of RPwD Act, 2016		
Do you need scribe (as the criteria giver	n in the Information Bulletin) ?	Yes		
Percentage of Disability		50		
Domicile		DELHI (NCT)		
Place of Residence		Village		
Annual Family Income		UPTO 100000		
Are You Diabetic?		Yes		
	Visible Marks on body:	cut on forehead		

Apply For

Apply For	☑ AIEEA (UG)
Major Subject Group Studied at 12th Standard or Equivalent	PCB
Subject to be attempted in exam	ABC
Medium of Question Paper	Hindi
1st Choice for Exam City	DELHI (NCT) - DELHI/NEW DELHI
2nd Choice for Exam City	CHANDIGARH - CHANDIGARH/MOHALI
3rd Choice for Exam City	HIMACHAL PRADESH - MANDI
4th Choice for Exam City	PUNJAB - LUDHIANA

Present Address

Premises No/Name, Sub-Locality, Locality	111245, SHAHDARA, SHAHDARA
District, State, Country, Pin Code	EAST DELHI, DELHI, India, 110032
Email Address	
Mobile Number	
STD code with Telephone No (Optional)	NA

Images Unloaded by Candidate

Photo	Left Hand Thumb Impression	Signature
		signetime

Fee Payment Details

Activity	Application No	Reference No	Transaction Date	Amount	Customer ID	Payment Mode
Application fee	221010000040	CPABVXYVM3	14/07/2022 11:18:10	1	22101000004001905	EPG

Computer Based Test (CBT)

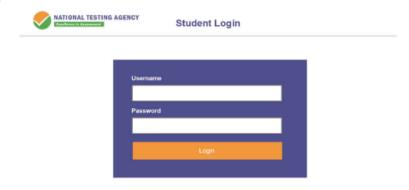
A CBT requires candidate to sit in front of a computer terminal (node) allocated to him/her by the Exam Centre against his/her Roll number and Admit card. After logging the candidate will get detailed instructions for the examination. At the designated time of start of examination, the candidate will be able to proceed and see the questions on the computer screen using the computer mouse. Candidate will have the option to change / modify/ edit / answers already entered any time during the examination.

Procedure for appearing in Computer Based Test (CBT):

(Sample/mock test will be available on NTA website: www.nta.ac.in for hands on practice)

- (a) A computer terminal (node) indicating roll number will be allocated to each candidate. The Candidate has to sit before his /her allocated computer only. Any candidate found to have changed room/hall or the computer on their own other than the one allotted would lead to cancellation of candidature and no plea in this regard would be entertained.
- (b) For login, the candidate will have to enter **login-ID** and **password**. The computer terminal allotted to the candidate will display WELCOME login screen, Candidate's photograph and subject opted by the candidate.

Candidate Login Page



Candidate Welcome Screen



(c) After login, the candidate shall be able to see the detailed instructions for the examination. Candidate is advised to go through the instructions carefully regarding the type of questions and marking scheme. At the designated time of start of the examination, the candidate will be able to proceed and see the questions on the computer screen.

General Instruction Page

Please read the Instructions carefully

General Instructions:

- 1. Total duration of Examination is 60 minutes.
- 2. The clock will be set at the server. The countdown timer in the top right corner of screen will display the remaining time available for you to complete the examination. When the timer reaches zero, the Examination will end by itself. You will not be required to end or submit your examination.
- 3. The Questions Palette displayed on the right side of screen will show the status of each question using one of the following symbols:
 - You have not visited the question yet.
 - You have not answered the question.
 - You have answered the question.
 - You have NOT answered the question but have marked the question for review.
 - The question(s) "Answered and Marked for Review" will be considered for evaluation.
 - 4. You can click on the ">" arrow which appears to the left of question palette to collapse the question palette thereby maximizing the question window. To view the question palette again, you can click on "<" which appears on the right side of question window.
 - 5. You can click on your "Profile" image on top right corner of your screen to change the language during the exam for entire question paper. On clicking of Profile image you will get a drop-down to change the question content to the desired language.
 - 6. You can click on to navigate to the bottom and to navigate to top of the question are, without scrolling.

Navigating a Question:

- 7. To answer a question, do the following:
 - a. Click on the question number in the Question Palette at the right of your screen to go to that numbered question directly. Note that using this option does NOT save your answer to the current question.
 - b. Click on **Save & Next** to save your answer for the current question and then go to the next question.
 - c. Click on **Mark for Review & Next** to save your answer for the current question, mark it for review, and then go to the next question.

Answering a Question:

- 8. Procedure for answering a multiple-choice type question:
 - a. To select you answer, click on the button of one of the options.
 - b. To deselect your chosen answer, click on the button of the chosen option again or click on the **Clear Response** button
 - c. To change your chosen answer, click on the button of another option
 - d. To save your answer, you MUST click on the Save & Next button.
 - e. To mark the question for review, click on the Mark for Review & Next button.
- 9. To change your answer to a question that has already been answered, first select that question for answering and then follow the procedure for answering that type of question.

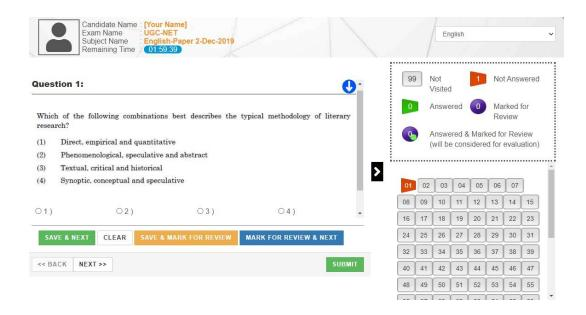
Navigating through Sections:

- 10. Sections in this question paper are displayed on the top bar of the screen. Questions in a section can be viewed by click on the section name. The section you are currently viewing is highlighted.
- 11. After click the Save & Next button on the last question for a section, you will automatically be taken to the first question of the next section.
- 12. You can shuffle between sections and questions anything during the Examination as per your convenience only during the time stipulated.
- 13. Candidate can view the corresponding section summery as part of the legend that appears in every section above the question palette.

The keyboard attached to the computer, if any, will be disabled during the entire duration of the examination. Depending on the type of question, the answers to questions can either be entered by clicking on the virtual on-screen keyboard (numeric or otherwise) using the computer mouse or by clicking the chosen option(s) using the computer mouse. Candidates will have the option to change/modify answers already entered anytime during the entire duration of the examination.

In case the computer/mouse allotted to any candidate malfunctions anytime during the test, he/she will be immediately allotted another computer system and the time lost due to this will be adjusted in the server so as to give the candidate the full allotted time.

The on-screen computer clock counter of every candidate will be set at the server. The countdown timer in the top right side of computer screen will display the time remaining (in minutes) available for the candidate to complete the examination. When the timer reaches zero, the Examination will end by itself. Candidate will not be required to end or submit the examination.



(d) The Question Palette displayed on the right side of screen will show the status of each question using one of the following symbols:



The question(s) "Answered and Marked for Review" status for a question indicates that candidate would like to have a relook at that question again. A candidate has the option of answering a question and simultaneously "Marked for Review", these answers will be considered for evaluation. However, if a candidate has simply put "Marked for Review" for a question without answering it, the corresponding question marked for review without an answer will not be considered for evaluation. It may be noted that a candidate can return to any "Marked for Review" question any time during the Examination by clicking on the corresponding question number icon displayed on the Question Palette of the corresponding section.

- (e) Candidate can click on the ">" arrow which appears to the left of question palette to collapse the question palette thereby maximizing the question viewing window. To view the question palette again, candidate can click on "<" which appears on the right side of question window.
- (f) Candidate can click on to navigate to the bottom and to navigate to the top of the question area, without scrolling. Using the computer mouse the candidate can scroll up and down the question viewing area for viewing the entire question.
- (g) The full paper can be viewed by clicking the "Question Paper" icon on the top right corner of the screen.
- (h) Blank Sheets for doing rough work/calculations shall be provided to the candidates. The Blanks Sheets would have a Header page for the candidates to write down his/her Name and Roll Number. All calculations/writing work are to be done only in the Blank Sheets provided at the centre in the Examination Room/Hall and on completion of the test candidates must hand over the rough sheets to the invigilator on duty in the Room/Hall.
- (i) Navigating a Question To navigate between questions within a Paper, candidate needs to do the following:
 - (a) Click on the question number in the Question Palette at the right of the screen to go to that numbered question directly. Note that using this option does NOT save the answer to the currently displayed question.
 - (b) Click on "Save & Next" to save the answer of any question. Clicking on "Save & Next" will save the answer for the current question and the next question will be displayed on the candidate's computer screen.
 - (c) Click on "Mark for Review & Next" to mark a question for review (without answering it) and proceed to the next question.



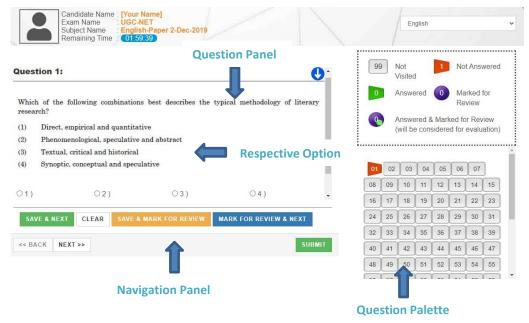
(j) Answering a Question

To navigate between questions within a Paper, candidate needs to do the following:

- (i) Procedure for answering a multiple-choice type question:
 - (a) To select the option(s), click on the corresponding button(s) of the option(s).
 - (b) To deselect the chosen answer, click on the button of the chosen option again or click on the "Clear Response" button.
 - (c) To save the answer, the candidate MUST click on the "Save & Next" button.
 - (d) To mark the question for review (without answering it), click on the "Mark for Review & Next" button.

(k) Navigating through sections:

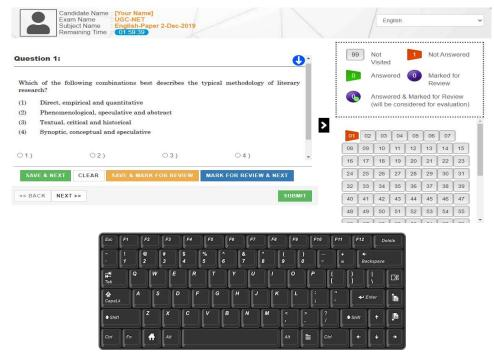
- (i) Sections in the question paper are displayed on the top bar of the screen. Questions in a section can be viewed by clicking on the section name. The section in which candidate is currently viewing will be highlighted.
- (ii) After clicking the "Save & Next" button on the last question for a section, candidate will automatically be taken to the first question of the next section.
- (iii) Candidate can shuffle between sections and questions within sections anytime during the Examination as per the convenience only during the time stipulated.
- (iv) Candidate can view the corresponding section summary as part of the legend that appears in every section above the question palette.



(I) Procedure for answering questions that require inputs from on-screen virtual key board (numeric or otherwise):

(a) Candidate will have to use the on-screen virtual keyboard (that would be displayed just below the question statement of these types of questions) and the attached computer mouse to enter his/her answer in the space provided for answer.

On Screen Virtual Keyboard



- (b) The answer can be changed, if required, anytime during the test. To save the answer, the candidate MUST click on the "Save & Next" button.
- (c) To mark the question for review (without answering it), click on the "Mark for Review & Next" button.

Candidate will have the option to change previously saved answer of any question, anytime during the entire duration of the test. To change the answer to a question that has already been answered, first select the corresponding question from the Question Palette, then click on "Clear Response" to clear the previously entered answer and subsequently follow the procedure for answering that type of question.

(m) ROUGH WORK:

All calculations/writing work are to be done only in the rough sheet provided at the Centre in the Examination Room/Hall and on completion of the test candidates must hand over the rough sheets to the invigilator on duty in the Room/Hall.

National Testing Agency (NTA)

Procedure to be adopted for compilation of NTA scores for multi session Papers (Normalization procedure based on PERCENTILE SCORE)

NTA will be conducting examinations on multiple dates, generally in two sessions per day. The candidates will be given different sets of questions per session and it is quite possible that in spite of all efforts of maintaining equivalence among various question papers, the difficulty level of these question papers administered in different sessions may not be exactly the same. Some of the candidates may end up attempting a relatively tougher set of questions when compared to other sets. The candidates who attempt the comparatively tougher examination are likely to get lower marks as compared to those who attempt the easier one. In order to overcome such a situation, "Normalization procedure based on Percentile Score" will be used for ensuring that candidates are neither benefitted nor disadvantaged due to the difficulty level of the examination. With the objective of ensuring that a candidate's true merit is identified, and that a level playing field is created in the above context, the Normalization Procedure, set out below shall be adopted, for compiling the NTA scores for multi session papers.

The process of Normalization is an established practice for comparing candidate scores across multi session papers and is similar to those being adopted in other large educational selection tests conducted in India. For normalization across sections, NTA shall use the percentile equivalence.

Percentile Scores: Percentile scores are scores based on the relative performance of all those who appear for the examination. Basically the marks obtained are transformed into a scale ranging from 100 to 0 for each session of examinees.

The Percentile Score indicates the percentage of candidates that have scored EQUAL TO OR BELOW (same or lower raw scores) that particular Percentile in that examination. Therefore the topper(highest score) of each session will get the same Percentile of 100 which is desirable. The marks obtained in between the highest and lowest scores are also converted to appropriate Percentiles.

The Percentile score will be the Normalized Score for the examination (instead of the raw marks of the candidate) and shall be used for preparation of the merit lists.

The Percentile Scores will be calculated up to 7 decimal places to avoid bunching effect and reduce ties.

The Percentile score of a Candidate is calculated as follows:

100 X Number of candidates appeared in the 'Session' with raw score EQUAL TO OR LESS than the candidate Total number of the candidates appeared in the 'Session'

Note: The Percentile of the Total shall **NOT be** an aggregate or average of the Percentile of individual subject. Percentile score is not the same as percentage of marks obtained.

Example: Suppose a test was held in 4 sessions of examinees as per details given below:-

(Allocation of Days and shifts were done randomly)

(a) Distribution of candidates were as follows:

Session-1: Day-1 Shift-1, Session-2: Day-1 Shift-2, Session-3: Day-2 Shift-1 and Session-4: Day-2 Shift-2

Session	Day/Shift	No of Candidates			Marks	
		Absent	Appeared	Total	Highest	Lowest
Session-1	Day-1 Shift-1	3974	28012	31986	335	-39
Session-2	Day-1 Shift-2	6189	32541	38730	346	-38
Session-3	Day-2 Shift-1	6036	41326	47362	331	-49
Session-4	Day-2 Shift-2	9074	40603	49677	332	-44
Total(Session	n-1 to Session-4)	25273	142482	167755	346	-49

In this method of scoring the HIGHEST RAW SCORE in each paper (irrespective of the raw scores) will be the 100 Percentile indicating that 100% of candidates have scores equal to or lesserthanthe highest scorer/ topper for that session.

Highest Raw Score and Percentile Score: All the highest raw scores will have normalized Percentile Score of 100 for their respective session.

Session	Total Candidates Appeared	Highest Raw Score	Candidates who scored EQUAL OR LESS THAN Highest Raw Score	Percentile Score	Remarks
Session-1	28012	335	28012	100.0000000 [(28012/28012)*100]	i.e. all the highest raw scores would be
Session -2	32541	346	32541	100.0000000 [(32541/32541)*100]	normalized to 100 Percentile Score for
Session -3	41326	331	41326	100.0000000 [(41326/41326)*100]	their respective session.
Session -4	40603	332	40603	100.0000000 [(40603/40603)*100]	

Lowest Raw Score and Percentile Score: Percentile Score of all the lowest raw scores will depend on the total number of candidates who have taken the examination for their respective session.

Session	Total Candidates Appeared	Lowest Raw Score	Candidates who scored EQUAL OR LESS THAN Lowest Raw Score	Percentile Score	Remarks
Session -1	28012	-39	1	0.0035699 [(1/28012)*100]	i.e. Percentile Score of all the lowest raw
Session -2	32541	-38	1	0.0030730 [(1/32541)*100]	scores are different i.e. Percentile Scoredepend
Session -3	41326	-49	1	0.0024198 [(1/41326)*100]	on the total number of candidates who have
Session -4	40603	-44	1	0.0024629 [(1/40603)*100]	taken the examination for their respective session.

The following is a further explanation of the interpretation of the raw scores and Percentile Score in Session-3 (Day-2 and Shift-1) with 41326 candidates who have taken the examination.

Candidate	Percentile Score	No of Candidates	Raw Score	Remark	
A	100.000000 [(41326/41326)* 100]	1	331	Indicates that amongst those appeared, 100% have scored either EQUAL TO OR LESS THAN the candidate A (331 raw score).	
				It also indicates that no candidate has scored more than the candidate A (331 raw score).	
В	90.1224411 [(37244/41326)* 100]	77	121	Indicates that amongst those appeared, 90.1224411% has scored either EQUAL TO OR LESS THAN the candidate B (1: raw score).	
	-			It also indicates that remaining candidates have scored more than candidate B (121 raw score).	
С	50.4549194 [(20851/41326) *100]	381	41	Indicates that amongst those appeared, 50.4549194% hav scored either EQUAL TO OR LESS THAN the candidate C (4 raw score).	
				It also indicates that remaining those appeared have scored more than candidate C (41 raw score) .	
D	31.7040120	789	25	Indicates that amongst those appeared, 31.7040120% have	

	[(13102/41326)* 100]			scored either EQUAL TO OR LESS THAN the candidate D (25 raw score)
				It also indicates that remaining candidates have scored more than candidate D (25 raw score).
E	1.1034216 [(456/41326)* 100]	100	-15	Indicates that amongst those appeared, 1.1034216% have scored either EQUAL TO OR LESS THAN the candidate E (-15 raw score)
				It also indicates that remaining candidates have scored more than candidate E (-15 raw score)

STEP-BY-STEP PROCEDURE FOR NORMALIZATION AND PREPARATION OF RESULT:

Step-1: Distribution of Examinees in two shifts:

Candidates have to be distributed into two sessions randomly so that each session has approximately equal number of candidates. These two sessions would be as follows:

Session-1: Day-1 Shift-1, Session-2: Day-1 Shift-2

In the event of more number of days or less number of shifts, the candidates will be divided accordingly. This will ensure that there is no bias in the distribution of candidates who shall take the examination. Further, with a large population of examinees spread over the entire country the possibility of such bias becomes remote.

Step-2: Preparation of Results for each Session:

The examination results for each session would be prepared in the form of

- Raw Scores
- Percentiles Scores of Total raw scores.

The Percentiles would be calculated for each candidate in the Session as follows:

Let TP1 be the Percentile Scores of Total Raw Score of that candidate.

		No. of candidates appeared from the session with raw score EQUAL TO OR LESS than T1
Total Percentile	400 1/	score
(TP1):	100 X	Total No. of candidates appeared in the session

Step-3: Compilation of NTA score and Preparation of Result:

The Percentile scores for the Total Raw Score for all the sessions (Session-1: Day-1 Shift-1, Session-2: Day-1 Shift-2) as calculated in Step-2 above would be merged and shall be called the NTA scores which will then be used for compilation of result and further processing for deciding the allocation.

In the events of the percentiles for the multi-shifts being dissimilar / unequal, the lowest will be the eligibility cut-off for that category for all candidates (i.e. all shifts).

For Example: In an the examination held in two shifts, if the 40% marks correspond to a Percentile score of 78 in Shift 1 and 79 in Shift 2, then all those equal to or above 78 percentiles (Percentile score of 100 to 78) in both shifts will become eligible in General Category. Similar method will be adopted for the other categories to determine eligibility cut-offs.

In case the examination is held in more number of shifts the same principle shall apply.

FORMAT OF THE CERTIFICATE FOR THE CANDIDATES UNDER PERSONS WITH BENCHMARK DISABILITY CATEGORY (PwbD)

NAME & ADDRE	SS OF THE INSTITUTE/HOSPITAL ISSUING TH	E CERTIFICATE
Certificate No. :	Date	Affix Recent Passport size Attested
CE	ERTIFICATE FOR PERSONS WITH DISABILITIES	Photograph here
This is to certify that Shri/Sn	nt/Kum*)	
son/daughter* of Shri		
	is a case of Locomotor disability/Cerebra	l Palsy/Blindness/Low vision/Hearing
	has been suffering from degree % (
his/her above mentioned disability is de	escribed below:	
(IN CAPITAL LETTERS)		
Note:-		
1. This condition is progressive/no	n-progressive/likely to improve/not likely to	improve.*
2. Re-assessment is not recomm	nended/is recommended after a period of	
months/years.		
3. The certificate is issued as per P		
* Strike out whichever is not app	licable.	
Sd/-	Sd/-	Sd/-
(DOCTOR)	(DOCTOR)	(DOCTOR)
Seal	Seal	Seal
Signature/Thumb impression of	the person	
		Countersigned by the
		Medical Superintendent/CMO/
		Head of Hospital (With Seal)

Certi	ificate N	Certificato		tion to write in an examination					
				Affix Passport size Photograph of the					
Aged	This is to certify that Mr./MsAgedYears, Son/Daughter of Mr./Mrs R/o,								
with		in (perce		and AIEEA (UG) 2022 Roll No. owing Disability (name of the Specified Disability) (in words)					
(Please t (Assessr	ick on the "Specified Dis	e basis of Gazette of India	. Extraordinary, Part-II, Section 3 Sub-section (ii), Ministry					
	S. No.	Category	Type of Disability	Specified Disability					
-	1.	Physical Disability	Locomotor Disability	Leprosy cured person, b. cerebral palsy, c. dwarfism, d. muscular dystrophy, e. acid attack victims.					
			Visual Impairment	a. blindness, b. low vision					
			Hearing Impairment	a. deaf, b. hard of hearing					
			Speech & Language Disability	Permanent disability arising out of conditions such as laryngectomy or aphasia affecting one or more components of speech and language due to organic or					
				neurological causes.					
-	2.	Intellectual Disability		a.specific learning disabilities/perceptual disabilities: Dyslexia, Dysgraphia, Dyscalculia, Dyspraxia & Developmental Aphasia)					
				b. autism spectrum disorder					
	3.	Mental Behaviour		a. mental illness					
	4.	Disability caused due to	i. Chronic Neurological Conditions	a. multiple sclerosis b. Parkinson's disease					
			ii. Blood disorder	a. Haemophilia, b. Thalassemia, c. Sickle cell disease					
	5.	Multiple Disabilities		More than one of the above specified disabilities including deaf blindness					
		oving to his/her disabil	• •	which hampers his/her writing capabilities to write the					
				Signature					
				Name:					
			Ch	nief Medical Officer/ Civil Surgeon/ Medical Superintendent					

Government Health Care Institution with Seal

INDICATIVE AND TENTATIVE LIST* OF UNIVERSITIES FOR ADMISSION IN BACHELOR DEGREE PROGRAMMES IN AGRICULTURE AND ALLIED SCIENCE SUBJECTS THROUGH AIEEA-UG-2022, ADDRESSES AND CONTACT NUMBERS

SI. No.	Name of University	Registrars Contact Nos.	Registrars E-mail IDs
1.	Acharya N G Ranga Agricultural University, Administrative Office, Lam, Guntur, Andhra Pradesh - 522 034 (AP)	0863-2347101	registrarangrau@gmail.com
2.	Agriculture University, Borkhera, PB No. 20 GPO Nayapura, Kota-324001 (Rajasthan)	0744-2321205	aukota2013@gmail.com
3.	Agriculture University, Mandor, Jodhpur- 342304 (Rajasthan)	0291-2570711	vcunivag@gmail.com
4.	Assam Agricultural University, Jorhat-785013(Assam)	0376-2340008	registrar@aau.ac.in
5.	Banda University of Agriculture and Technology, Chilla Road, Banda-210 001 (Uttar Pradesh)	0519-2232312	registrar.buat@gmail.com
6.	Central Agricultural University, Iroisemba, Imphal- 795004 (Manipur)	03852-410644	regcau@gmail.com, regcau@yahoo.com
7.	College of Agriculture, Chandra Shekhar Azad University of Agriculture and Technology, Kanpur-208002 (UP) (Univ. not accredited only College of Agriculture accredited)		registrar@csauk.ac.in, rsingh.csau@gmail.com
8.	Chaudhary Charan Singh Haryana Agricultural University, Hisar (Haryana)	01662-234613	regi@hau.ernet.in
9.	CSK Himachal Pradesh Krishi Vishvavidyalaya, Palampur-176 062 (Himachal Pradesh)	01894-230383	registrar@hillagric.ac.in
10.	Dr. Balasaheb Sawant Konkan Krishi Vidyapeeth, Tal. Dapoli, Dist. Ratnagiri-415712, (MS)	02358-282065	regrdbskkv@rediffmail.com, regr.dbskkv@gov.in
11.	Dr. Panjabrao Deshmukh Krishi Vidyapeeth Akola, P.O. Krishi Nagar, Akola-444104 (MS)	0724-2258372	registrar@pdkv.ac.in
12.	Dr. Rajendra Prasad Central Agricultural University, Pusa, Samastipur - 848 125 (Bihar)	06274-240239	registrar@rpcau.ac.in
13.	Dr. Yashwant Singh Parmar University of Horticulture & Forestry, Nauni, Solan-173230 (HP)		registrar@yspuniversity.ac.in
14.	Dr. Y.S.R Horticultural University, Post Box # 7, Venkataramannagudem-534 101, West Godavari (AP)	08818-284311	registrar@drysrhu.edu.in
15.	Guru Angad Dev Veterinary and Animal Sciences University, Firozepur Road, Ludhiana-141 004 (Punjab)	0161-2553343	registrargadvasu@gmail.com,s p1962@yahoo.com
16.	Indira Gandhi Krishi Vishwavidyalaya, Krishak Nagar, Raipur-492 012 (Chhattisgarh)	0771-2442537	regigkv@gmail.com
17.	Jawahar Lal Nehru Krishi Vishwa Vidyalaya, Jabalpur, Krishi Nagar, Adhartal, Jabalpur-482004 (MP)	0761-2681778	registrarjnkvv@yahoo.com
18.	Karnataka Veterinary, Animal and Fisheries Sciences University, PB No 6, Nandinagar, Bidar-585 401 (Karnataka)	0848-2245241	regkvafsu@gmail.com
19.	Kerala Agricultural University, KAU P.O., Vellanikkara, Thrissur-680656 (Kerala)	0487-2438011	registrar@kau.in

SI. No.	Name of University	Registrars Contact Nos.	Registrars E-mail IDs
20.	Kerala Veterinary and Animal Sciences University, Pookode, Wayanad -673 576 (Kerala)	04936 209215	pstovc@kvasu.ac.in, kishor@kvasu.ac.in
21.	Maharana Pratap University of Agriculture & Technology, Udaipur (Rajasthan)	0294-2471302	registrar@mpuat.ac.in
22.	Maharashtra Animal & Fishery Sciences University, Futala Lake Road, Nagpur - 440001 (MS)	0712-2511784, 85, 87 0712-2053657	registrarmafsu@yahoo.com
23.	Mahatma Phule Krishi Vidyapeeth, Rahuri, Distt. Ahmednagar-413722 (MS)	02426-243226	registrar.mpkv@nic.in
24.	Nanaji Deshmukh Veterinary Science University, South Civil Lines, Jabalpur, Madhya Pradesh -482001 (MP)	0761-2681183	registrarndvsujbp@gmail.com
25.	Acharya Narendra Dev University of Agriculture & Technology, Ayodhaya (UP)	05270-262035	registrar.nd.15@gmail.com,
26.	Professor Jayashankar Telangana State Agricultural University, Hyderabad-500030(Telangana)	0402-4002314	regrpjtsau@gmail.com
27.	Punjab Agricultural University, Ludhiana- 141004 (Punjab)	01612-400955	registrar@pau.edu
28.	Palli Siksha Bhavana, Visva-Bharati, Sriniketan, Birbhum-731235 (West Bengal)	03463-261531	registrar@visva-bharati.ac.in,
29.	Rani Lakshmi Bai Central Agricultural University, Jhansi, (UP) Camp Office: RoomNo 213, KAB-II, Pusa, New Delhi-12	0510-2730555	registrar.rlbcau@gmail.com, mukeshcsau@rediffmail.com
30.	Sardarkrushinagar Dantiwada Agricultural University, Sardarkrushinagar, Distt. Banaskantha - 385506 (Gujarat)	02748-278226	registrar@sdau.edu.in
31.	Sher-e- Kashmir University of Agricultural Sciences & Technology of Jammu, Main Campus Chatha, Jammu-180009, (J&K)	0191-2262012	registrar@skuast.org
32.	Sher-e-Kashmir University of Agricultural Sciences and Technology of Kashmir, Shalimar Campus, Srinagar- 190025, (J&K)	0194-2461271	registrar@skuastkashmir.ac.in
33.	Sri Karan Narendra Agriculture University Jobner-303329, Jaipur (Rajasthan)	01425-254980	registrar@sknau.ac.in
34.	Sri Konda Laxman Telangana State Horticultural University, Rajendranagar, Hyderabad-500 030 (Telangana)	040-24014301	registrar@skltshu.ac.in, registrarskltshu@gmail.com
35.	P.V. Narsimha Rao Telangana Veterinary University, Administrative Office, RajendraNagar, Hyderabad-500 030 (Telangana)	040-24002114	virojiraosindhe@yahoo.co.in
36.	Swami Keshwanand Rajasthan Agricultural University, Bikaner-334006 (Rajasthan)	0151-2250025	reg@raubikaner.org

SI. No.	Name of University	Registrars Contact Nos.	Registrars E-mail IDs
37.	Tamil Nadu Agricultural University, Coimbatore-641 003 (Tamil Nadu)	0422-6611201	registrar@tnau.ac.in
38.	Keladi Shivappa Nayaka University of Agricultural and Horticultural Sciences, Savalanga Road, Shivamogga-577 204 (Karnataka)	08182-267011	registarsshimoga@gmail.com
39.	University of Agricultural Sciences, GKVK, Bellary Road, Bangalore-560 065 (Karnataka)	080-23330984	registrar@uasbangalore.edu.in
40.	University of Agricultural Sciences, Krishi Nagar, Dharwad-580 005 (Karnataka)	0836-2214420	registrar@uasd.in
41.	University of Agricultural Sciences, Raichur-584104(Karnataka)	08432-220157	registrar@uasraichur.edu.in
42.	University of Horticultural Sciences, Udyanagiri, Bagalkot-587104 (Karnataka)	08354-230276	registrar@uhsbagalkot.edu.in
43.	Uttar Banga Krishi Viswavidyalaya, PO Pundbari, Cooch Behar-736 165 (West Bengal)	03582-270588	registrarubkvv@gmail.com
44.	Vasantrao Naik Marathwada Krishi Vidyapeeth, Parbhani-431402 (MS)	02452-223801	reg_mau@rediffmail.com
45.	West Bengal University of Animal & Fishery Sciences, 37 & 68, KB Sarani, Kolkata-700037 (West Bengal)	03325-563123	danashyamsundar@gmail.com
46.	ICAR-Indian Agricultural Research Institute, Pusa, New Delhi-12 (Under graduate program will be initiated this academic year)	011-25842390, 25846536	manjaiah@iari.res.in, registrar_academic@iari.res.in, dean@iari.res.in,

^{*}The final list of universities for admission to Bachelor's degree programmes will be available at the time of counseling.

CASTE CERTIFICATE FOR SCHEDULED CASTE/TRIBE CANDIDATE

village/town* in District/Division* of the State/Union Territory*	
*The Constitution (Cahadulad Costas) Order 1000	:
*The Constitution (Scheduled Castes) Order, 1950	
*The Constitution (Scheduled Tribes) Order, 1950	
*The Constitution (Scheduled Castes) (Union Territories) Order, 1951	
*The Constitution (Scheduled Tribes) (Union Territories) Order, 1951	
{As amended by the Scheduled Castes and Scheduled Tribes Lists (Modification Order) 1956, the Bombay Reorganization Act, 1960, t	the
Punjab Reorganization Act 1966, the State of Himachal Pradesh Act, 1970, the North-Eastern Areas (Reorganisation) Act, 1971 and t	the
Scheduled Castes and Scheduled Tribes Orders (Amendment) Act, 1976}	
*The Constitution (Jammu & Kashmir) Scheduled Castes Order, 1956;	
*The Constitution (Andaman & Nicobar Islands) Scheduled Tribes Order, 1959, as amended by the Scheduled Castes and Schedul	ıled
Tribes Orders (Amendment) Act 1976;	
*The Constitution (Dadra and Nagar Haveli) Scheduled Castes Order, 1962;	
*The Constitution (Dadra and Nagar Haveli) Scheduled Tribes Order, 1962;	
*The Constitution (Pondicherry) Scheduled Castes Order, 1964;	
*The Constitution (Uttar Pradesh) Scheduled Tribes Order, 1967;	
*The Constitution (Goa, Daman and Diu) Scheduled Castes Order, 1968;	
*The Constitution (Nagaland) Scheduled Tribes Order, 1970	
*The Constitution (Sikkim) Scheduled Castes Order, 1978	
*The Constitution (Sikkim) Scheduled Tribes Order, 1978	
*The Constitution (Jammu and Kashmir) Scheduled Tribes Order, 1989	
*The Constitution (Scheduled Castes) Orders (Amendment) Act, 1990	
*The Constitution (Scheduled Tribes) Order Amendment Act, 1991	
*The Constitution (Scheduled Tribes) Order Second Amendment Act, 1991	
2. This certificate is issued on the basis of the Scheduled Castes/Scheduled Tribes Certificate issued to Shri/Smi	ıt*
Of	
in District/Division* of the State/Union Territory* who belongs to t	the
Caste/Tribe* which is recognized as a Scheduled Caste/Scheduled Tribe* in the State/Union Territor	γ*
Dated	
3. Shri/Smt*/Kumari*reside(s) in village/tow	vn*
District/Division* of the State/Union Territory of	
Signature	
Designation	
(With seal of Office	ice)
Place : State	
Date:	
NOTE: The term "Ordinarily resides" used here will have the same meaning as in Section 20 of the Representation of the Peoples Ad	ιct,
1950.	

*Please delete the words which are not applicable.

AUTHORITIES EMPOWERED TO ISSUE SCHEDULED CASTE/SCHEDULED TRIBE CERTIFICATES

{G.I. Dept. of Per. & Trg. O.M. No. 3012//88-Estt. (SCT), (SRD III) dated 24.04.1990}

The under mentioned authorities have been empowered to issue Caste Certificates of verification :

- District Magistrate/Additional District Magistrate/Collector/Deputy Commissioner/ Additional Deputy Commissioner/Deputy Collector/First class Stipendiary Magistrate/Sub Divisional Magistrate/Taluka Magistrate/Executive Magistrate/Extra Assistant Commissioner.
- Chief Presidency Magistrate/Additional Chief Presidency Magistrate/Presidency Magistrate.
- Revenue Officer not below the rank of Tehsildar
- Sub-Divisional Officer of the area where the candidate and/or his/her family normally resides

FORM OF CERTIFICATE TO BE PRODUCED BY OTHER BACKWARD CLASSES-NON CREAMY LAYER (OBC-NCL) APPLYING FOR ADMISSION TO CENTRAL EDUCATIONAL INSTITUTIONS (CEIs), UNDER THE GOVERNMENT OF INDIA

		hat Shri/Smt./Kum									
	•	as a backward class under:							0		
(i)	Resolution INo186date	No.12011/68/93-BCC(C)dated10/09/98d13/09/93.	3 published	in	the	Gazette	of	India	Extraordinary	Partl	Section
(ii)		No.12011/9/94-BCCdated19/10/94 ed20/10/94.	published	in	the	Gazette	of	India	Extraordinary	Part	ISectionI
(iii)	Resolution No.88Dated	No.12011/7/95-BCCdated24/05/95 l25/05/95.	published i	in t	he	Gazette	of	India	Extraordinary	Part	ISectionI
(iv)	Resolution N	No.12011/96/94-BCCdated9/03/96.									
(v)		No.12011/44/96-BCCdated6/12/96 ed11/12/96.	published	in	the	Gazette	of	India	Extraordinary	Part	ISectionI
(vi)	ResolutionN	lo.12011/13/97-BCCdated03/12/97.									
(vii)	ResolutionN	lo.12011/99/94-BCCdated11/12/97.									
(viii)	ResolutionN	lo.12011/68/98-BCCdated27/10/99.									
(ix)	Resolutionne	o.12011/88/98-bccdated6/12/99 publis	shed in the G	azett	e of Ir	ndia Extrao	rdina	ry Part	SectionINo. 270	dated06	/12/99.
(x)	Resolution	no.12011/36/99-bccdated04/04/2000	published	in	the	Gazette	of	India	Extraordinary	Part	ISectionI
		04/04/2000.									
(xi)	Resolutionn	o.12011/44/99-bccDated21/09/2000	published	in	the	Gazette	of	India	Extraordinary	Part	ISectionI
	No.210date	d21/09/2000.									
(xii)	Resolutionn	io.12015/9/2000-bccdated06/09/200	1.								
(xiii)	Resolutionn	io.12011/1/2001-bccdated19/06/200	3.								
(xiv)	Resolutionn	io.12011/4/2002-bccdated13/01/200	4.								
(xv)	Resolution N	lo. 12011/9/2004-BCC dated 16/01/2	006.								
(xvi)	Resolution I	No. 12011/14/2004-BCC dated 12/03	/ 2007.								
		No.12011/16/2007-BCC dated 12/10		lutio	n No.	12018/6/2	2005-	BCC da	ted 30/07/2010	; Resol	ution No.
. ,		07-BCC dated 18/08/2010; Resolution									
	BC-II dated	08/12/2011; Resolution No.12015/9	5/2011-BC-II	date	d 17/	02/2014;	Reso	lution 1	No. 20012/129/	2009-B	C-II dated
	04/03/2014					. ,					
Shri/S	Smt /Kum							and/or	his family ordin	arily ro	cida(c) in
		Distri									
		she does not belong to the persor	•								
	-	idia, Department of Personnel & Train				-					
		BEstt.(Res.) dated 13 September, 201	_	0001	<u> </u>	73-L311.(3C	ט נוי.	ateu06/	0 <i>3 3</i> 3 WHICH IS H	iouinet	i viue OIVI
NU.3	0033/1/2013	ousilithes.) ualeu 15 september, 201	<i>i</i> .								

Note:

Dated:.....

- $(a) \qquad \text{The term'Ordinarily'} used here will have the same meaning as in Section 20 of the Representation of the People Act, 1950.$
- (b) The authorities competent to issue Caste Certificates are indicated below:
 - (i) District Magistrate/Additional Magistrate/Collector/Deputy Commissioner/Additional Deputy Commissioner/ Deputy Collector/1st Class Stipendiary Magistrate/Sub-Divisional Magistrate/Taluka Magistrate/ Executive Magistrate/Extra Assistant Commissioner (Not Below the Rank of 1st Class Stipendiary Magistrate).

District Magistrate / Deputy Commissioner etc. Seal

- (ii) Chief Presidency Magistrate/Additional Chief Presidency Magistrate/Presidency Magistrate.
- (iii) Revenue Officer not below the rank of Tehsildar' and
- (iv) Sub-Divisional Officer of the area where the candidate and/or his family resides.

DECLARATION/UNDERTAKING-FOR OBC CANDIDATES ONLY

l,sı	on/daughter of Shri	resident of
Village/Town/City	District	State hereby declare that I belong
to the Community wh	nich is recognized as a Backward Class by th	ne Government of India for the purpose
of reservation in services as per order	rs contained in Department of Personne	el and Training Office Memorandum
No.36012/22/93-Estt.(SCT), dated8/9/199	3. It is also declared that I do not belon	g to persons/Sections (Creamy Layer)
mentioned in Column 3 of The Schedule to	o the above referred OfficeMemorandum,	Dated8/9/1993, which is Modified vide
Department of Personnel and Training Office	e Memorandum No.36033/1 /2013Estt.(Res.) dated 13 September, 2017.
Place		Signature of the Candidate
Date:		

- Declaration/undertaking not signed by candidate will be rejected.
- False declaration will render the applicant liable for termination of registration at any time.

Creamy Layer Definition

OBC Creamy layer is defined comprehensively at http://ncbc.nic.in/html/creamylayer.html

All candidates for the OBC reserved seats should make sure that they do not satisfy any of the creamy layer criteria as listed in the website. Some general exclusion for quick reference (no way comprehensive) are as follows.

- 1. Any of the parents holds a constitutional position in Govt. of India
- 2. Anyone of the parents is a class I officer.
- 3. Both the parents are class II officers.
- 4. Anyone of the parents is employed in an equivalent rank to class I officer or both parents equivalent to class II officer in a public sector, insurance companies, banks, universities or in other organizations.
- 5. Land holding son irrigated land are 85% or more of the statutory ceiling area.
- 6. Parents income is more than Rs.8 lakhs per year or Government of India directives applicable at the time of counseling.

Government of (Name & Address of the authority issuing the certificate)

CERTIFICATE TO BE PRODUCED BY ECONOMICALLY WEAKER

SECTIONS	TO BE PRODUCED	DI EGONOMICALI	I WEARER
Certificate No		Date:	
VALID F	OR THE YEAR		
This is to certify that Shri/Smt perma Post Office Pin Code	t./Kumari nent resident of	son/da	ughter/wife of Village/Street
Pin Code Economically Weaker Sections, since the lakh (Rupees Eight Lakh only) for the possess any of the following assets***: I. 5 acres of agricultural land and all II. Residential flat of 1000 sq. ft. and	ne gross annual income financial year pove;	f of his/her family *** is	s below Rs. 8
III. Residential plot of 100 sq. yards aIV. Residential plot of 200 sq. yards a	and above in notified mur and above in areas other	than the notified munic	W. C.
Shri/Smt./Kumari recognized as a Scheduled Caste, Scheduled Cas	belongs duled Tribe and Other Ba	to the caste ckward Classes (Centr	which is not al List)
	Signatur Na	e with seal of Office ame Designation	
		Designation	
Recent Passport size attested photograph of the applicant		<i>D</i> 1	
			(4
	4 4 4 7 15		

^{*}Note1:. Income covered all sources i.e. salary, agriculture, business, profession, etc.

^{**}Note 2:The term "Family" for this purpose include the person, who seeks benefit of reservation, his/her parents and siblings below the age of 18 years as also his/her spouse and children below the age of 18 years

^{***}Note 3: The property held by a "Family" in different locations or different places/cities have been clubbed while applying the land or property holding test to determine EWS status.

SELF DECLARATION BY THE CANDIDATE IN LIEU OF CATEGORY CERTIFICATE

Name of the candidate:		Pass Photo	Passport size Photograph of the Candidate	
Application Number of ICAF	:(UG)-2022:			
Mobile No:	Email:			
ICAR(UG)-2022 provisional applicable) at the time of Co I understand that inability t	ly. I hereby declare that I wounselling/Admission. o upload the same by the giver	ricate on time, I may kindly be allowill furnish appropriate Category of the date and time will lead to the with any Category will be adjusted acco	Certificate (as	
Signature of Father/Mothe	r			
Name:		Date:		
Signature of Applicant:		Date:		

List of Agricultural Universities (AUs) which have expressed their willingness to utilize NTA scores for their UG admissions (2022-23)

SI. No.	Name of the University	
1	CSKHPKV, Palampur	
2	Dr. YSPUHF, Solan	
3	KSN UAHS, Shivamogga	
4	MPHU, Karnal	
5	NDVSU, Jabalpur (Only for B.F.Sc.)	
6	UHS, Bagalkot	

Note: The scores will be provided by NTA







(An autonomous organization under the Department of Higher Education, Ministry of Education, Government of India)

Help Desk:

Email: icar@nta.ac.in

Website: www.nta.ac.in, https://icar.nta.nic.in